

# PRODUCT CATALOGUE







# WE DON'T EXPECT YOUR TRUST – WE INTEND TO EARN IT



Trust is about living up to your expectations. Since 1906, Nilfisk has never compromised in striving for perfection. We have a strong history of innovation and determination that enables us to offer professionals only the very best in cleaning solutions. We make no compromises when helping you improve performance and working conditions while continuously reducing your costs and environmental impact.

Our culture is to bring quality and reliability to the highest levels through innovative cleaning solutions by leveraging our market knowledge. We are committed to providing optimal customer satisfaction through our dynamic business platform – from product development, production and delivery to after-sales service.

As your professional business partner, we must constantly innovate our business in order to strengthen yours. This is a promise Nilfisk-Advance makes to you as your trusted partner.

Read more about our company on www.nilfisk-advance.com

J It is important for us that the machines we use are reliable and offer solid performance. Nilfisk delivers this. On top of this we also receive support in machine selection, reliable technical support and the instant availability of spare parts.

UNIVERSAL CLEANING, RUSSIA Contract Cleaning Company with offices in all of the federal states of Russia.

> MS. KONSTANTINOVA JYLIYA General Manager Yekaterinburg, Russia

# WE WORK HARD TO BE YOUR PREFERRED CHOICE

We are committed to helping you achieve your business objectives by keeping our focus on quality, innovative product development and a strong supply chain. In order to succeed we complete comprehensive analysis, engage in productive partnerships and in dialogue with you as customer. We use this input to meet your needs for efficient and productive equipment of the highest standard that is reliable and easy to use. Wherever we meet you – we care for your business.



### MANUFACTURING – multiple tasks, one cleaning partner

In the processing industry you depend on only the best technical and economical solutions to perform multiple cleaning tasks in diverse production areas.

Nilfisk have for many years been trusted by main players in the industry as supplier of the best cleaning systems for both light and heavy manufacturing. Our standard and tailored solutions will help you maintain a clean, safe and productive manufacturing facility, indoor or outdoor.

Our machines are built to last, are easy to use and guarantee you lower costs of ownership as well as increasing productivity.

We offer flexible performance regulation and enhanced safety with certified technologies.

### CONTRACT CLEANERS – top performance in a competitive market

We strive to strengthen your competitive position with user friendly and innovative solutions that improve your performance and customer relations.

With our Total Care Programme we offer you optimisation in every aspect of your business – from making the initial bid, to balancing financial details and running daily operations with minimal downtime.

We believe that assisting you with the broad range machine related challenges you face will save you time, hassle and money while contributing to the overall health of your business.

We know that your goal is to satisfy your customers, so our goal is to help you exceed expectations while saving money.

### PRIVATE AND PUBLIC INSTITUTIONS Securing a clean, safe and attractive environment

We help you provide a professional cleaning service for your patients, citizens, pupils, residents, clients etc. with solutions that keep your facilities clean, safe and attractive – indoor and outdoor.

You are able to clean in congested spaces without disrupting people with low noise and highly manoeuvrable machines, whilst maintaining a superior air quality.

Best practice will help you maintain streets, parks and other public places and portray a clean, professional image.

Our economical solutions minimise your use of resources such as detergent, time, water, and energy, whilst still maintaining your quality of cleaning. We see sustainability as a part of our sound business practice. When we reduce consumption of resources, it will benefit both you and the environment.

Our cleaning machines naturally consume energy, water and in certain product areas also detergents. We focus on lowering your total cost of operation and maximise your return on investment by developing productive, easy-to-use and reliable products with improved environmental performance – using less energy, less water and less detergent. It is our goal to accomplish more with less - meaning reducing cost for you as our customer whilst simultaneously improving our environmental footprint.



### **RELIABLE MACHINES THAT GO THE DISTANCE**

Product development is one of our core competencies. Patient listening, careful analysis, innovative thinking based on a century of cleaning expertise all come together in products that represent the best you can get. Reliability is the key component to all our products. It is what sets us apart and makes our products unique. We achieve it by applying the strictest standards in the industry giving you reliable machines made of quality materials and for a prolonged lifetime. We make the effort in order to support your sustainability agenda.

### **ENVIRONMENTAL PRODUCT IMPROVEMENTS**

Based on a century of cleaning experience, we develop new productive, easy-to-use, reliable products with improved environmental performance. Our objective is to accomplish more with less - meaning reducing your costs, while also benefitting the environment. In 2013, 71% of our product launches included environmental improvement on energy, water, detergent or disposal.

### NILFISK ECOFLEX OFFERS SUSTAINABLE TECHNOLOGY

With the flexible Nilfisk Ecoflex system, you get the most out of your resources — from water and detergent to time and equipment. Different facilities require different cleaning. By applying just the right blend of brush pressure, water or detergent, the Ecoflex System is the professional and green solution to any cleaning challenge. The Ecoflex System effortlessly switches between different cleaning intensities in one, easy pass. Flexibility means getting more functionality out of one machine. You'll save time, use fewer machines, and reduce water and detergent consumption. Today's increasing demands for cost efficiency are tough to meet. Now you can do more with less.

### REDUCED NOISE MAKES DAYTIME CLEANING POSSIBLE

Daytime cleaning is genuinely sustainable cleaning. Therefore, we are constantly working on removing the main obstacle – the noise. Our low noise machines will help you reduce your overall cleaning costs and improve the surrounding indoor environment for customers and employees.

### **CHOOSE A RELIABLE PARTNER**

We focus on our own internal consumption of resources and work actively to lower our carbon footprint. Our production facilities are certified under ISO 9001 and ISO 14001 Environmental Management System, and we collect detailed figures and monitor all emissions deriving from our company.

**ISO 9001** ensures a standardised approach to the basic handling of production by ensuring specific standards.

**ISO 14001** ensures environmental stewardship, and requires an environmental management system which addresses processes and activities related to management and control of environmental everyday tasks.

### WE REDUCE CO2 EMISSIONS

Our internal consumption of resources is an area of environmental focus. Our objective is to reduce our CO2 emission by 5% by 2015. The last two years, we have succeeded in reducing our CO2 emissions by 7%.

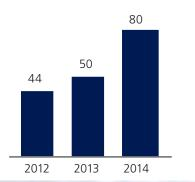
### WE SET STANDARDS

At Nilfisk-Advance we are committed to setting standards for our industry and the cleaning services we offer you. We are represented through relevant external bodies which include committees for technology development, technical standards and industry associations both locally, regionally and globally.

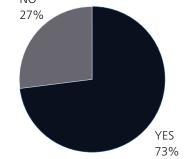
### AN EXTENDED PARTNERSHIP OF COMMITMENT – BENEFITING YOU!

You get the highest environmental commitment when choosing to do business with us. Nilfisk-Advance is the proud signatory to the United Nations Global Compact and the Carbon Disclosure Project. Therefore, we have also worked closely with our suppliers to have them sign and commit to the ten principles of the United Nations Global Compact. 71% of our procurement is with suppliers who agree to the ten principles.

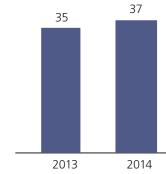
### % of suppliers who have signed UNGC



### Products with environmental improvements (Percentage of new products with environmental improvements) NO 27%



# External representation chairs in external bodies - aims to set standards for our industry



# **TRUST IN PROVEN PERFORMANCE**



reliability

Reliability is a key component of all our products and of our partnership with you. It means that you can rely on us when setting the highest standards in productivity, as we set the highest standards in performance. Reliability is in the DNA that defines our products, services suppliers and not least what characterises the employees within our organization – reliability is simply our business.

# WE IMPLEMENT YOUR NEEDS IN OUR PRODUCT DEVELOPMENT

At Nilfisk, we treat innovation as a vision that empowers us to bring reliability and quality to a higher level, providing true customer benefits. Innovation begins in product development – our core business. Here, we practise careful analysis, creative thinking and patient listening to the feedback from our customers. We evaluate this valuable information together with a century of cleaning expertise, transforming it into quality developments that make our product range best in class and your preferred choice.

### **CUSTOMER SATISFACTION**

It's in our DNA to bring quality and reliability to the highest levels in the industry, and therefore we are continuously working on improving our product quality. We have implemented new systems to track our product quality and we use customer feedback to constantly improve. In recent years, we have increased quality controls and further developed our processes and capabilities throughout the value chain in order to meet your needs, not only today but also in the future.

### **RELIABILITY IS NOT JUST A WORD – IT'S AN EXPECTATION**

A partnership is a long term investment that builds on trust. We put ourselves and our suppliers through the strictest quality programs in order to meet your needs, not only today but also in the future. We set the same high standards in both our production and development areas through our expertise and in-depth market knowledge and experience. We implement both short- and long-term testing procedures through our highly trained and experienced employees, and all test data and results are carefully recorded and analysed before being placed into a database to support current and future projects – at Nilfisk, we believe that a solid past is the foundation for a strong future.

# INDEX

### COMMERCIAL VACUUM CLEANERS

VP300 Eco 13
VP300 HEPA 13
VP600 14
GD 930 15
UZ 964 15
GD 5/10 BACK 16
GD 5 FLY 16
VU500
GU 355-2/455-2 17
GU 700A 18
VL200 18
VL500 series

### INDUSTRIAL VACUUM CLEANERS

GM 80P 25
IVB 3 25
IVB 5/7 series 26
IVB 961-0L
IVB 965 SD XC 27
IVB 7X ATEX Type 22 27
IVB 995 ATEX 28

### FILTER CLEANING SYSTEM . . . . . 29

**ECOFLEX CLEANING SYSTEM** . . . . 32

### SCRUBBER/DRYER

CA 240/330 36
CA 340 36
SC351 37
SC400 37
SC450 38
BA 451 38
SC500 39
BA/CA 551/611
BA 651/751/851 41
SC800 41
SC1500 42
BR 652/752 43
BR 755/755C/855 43
BR 850S/1050S 44
BR 1100S/1300S 44
SC8000 45

# COMBINATION MACHINES CS7000 49 CR 1500 49 BATTERIES 52 ECO BRILLIANCE PADS 53 ECO PADS 54

### **OUTDOOR UTILITY MACHINES**

Park Ranger 2150	57
City Ranger 2250	59
City Ranger 3500	61

### SWEEPERS

SM	800																							66
SW	750																							66
SW	900.																							67
SR <sup>·</sup>	1000	S					•			•														67
SR <sup>·</sup>	1101																							68
SW	4000	).																						68
SR <sup>·</sup>	1450																							69
SR	1601																							69
SW	8000	).																						70
SR 2	2000																							70
511 2	2000	•	•	•	•	•	•	•	•	•	•	•	•	•	•	•	•	•	•	•	•	•	•	/0

### SINGLE-DISCS

PS 333A	75
510B	75
FM400 L	76
FM400 H	76
FM400 D	77

### BURNISHERS

BU500	77
BU800	78
UHR 70-1700	78

### **CARPET EXTRACTORS**

AX 14.														81
AX 410			•		•	•	•	•		•	•			81

# FLEXIBILITY IN PUCHASE OPTIONS

·														83	)

### 

# **PRODUCT OVERVIEW**



VP300 eco

Commercial vacs



VP300 HEPA Commercial vacs



VP600 Commercial vacs



Commercial vacs

UZ964



GD5 FLY Commercial vacs



GD5/10 BACK

Commercial vacs



VU500 Commercial vacs



VL500-55 Commercial vacs



VL500-75 Commercial vacs



GU 355-2/455-2 Commercial vacs

GM80P

Industrial vacs

GU700A Commercial vacs

**IVB 3 SERIES** 

Industrial vacs



Commercial vacs



VL500-35 Commercial vacs



Industrial vacs



IVB 961-0L Industrial vacs





IVB 965 SD XC Industrial vacs



IVB 7X - ATEX TYPE 22 Industrial vacs



IVB 995 ATEX TYPE 22 Industrial vacs



CA240/330 Scrubber/Dryers



CA340 Scrubber/Dryers



SC351 Scrubber/Dryers



SC400 Scrubber/Dryers



SC450 Scrubber/Dryers



BA 451 Scrubber/Dryers



SC500 Scrubber/Dryers



BA/CA 551/611 Scrubber/Dryers



BA651/751/851 Scrubber/Dryers



SC800 Scrubber/Dryers



SC1500 Scrubber/Dryers















# PRODUCT OVERVIEW



Scrubber/Dryers



BR850S/1050S Scrubber/Dryers



SC6500 Scrubber/Dryers



SC8000 Scrubber/Dryers



CS7000 Combination machines



CR1500 Combination machines



PARK RANGER 2150 Outdoor park ranger



**CITY RANGER 2250** Outdoor city ranger



**CITY RANGER 3500** Outdoor city ranger



SR1101 Sweepers



SW4000 Sweepers

SM800



SW750 Sweepers



SW900 Sweepers



SR1000S Sweepers

SR2000

Sweepers





SR1450 Sweepers

Sweepers



SR1601 Sweepers



SW8000 Sweepers



PS333A Single discs



510B Single discs



FM400 L Single discs



FM400 H Single discs



FM400 D Single discs



BU500 Burnishers



BU800 Burnishers



UHR70-1700 Burnishers



AX14 Carpet extractors



AX410 Carpet extractors

7



# TOTAL CARE PROGRAMME FOR CONTRACT CLEANERS

The Total Care Programme is comprised of four elements – each designed to help you as a contract cleaner solve your cleaning tasks as smoothly and cost-efficiently as possible.

Our Total Care Programme offers you optimisation in every aspect of your business – from making the initial bid, to balancing financial details and running daily operations with minimal downtime. We believe that assisting you with the broad range machine-related challenges you face will save you time, hassle and money while contributing to the overall health of your business. Nilfisk will help you improve your efficiency and cut costs.

### FOUR ELEMENTS OF OPTIMISATION FOR CONTRACT CLEANERS

Nilfisk Total Care Programme offers you an all-round solution based on four complementary factors, each designed to raise the level of cost-effectiveness in your business.

### **CLEANING EXCELLENCE**

Cleaning Excellence helps you determine the most efficient set-up for your cleaning task. Expect to save time and money from the initial evaluation, all the way through to the dayto-day operation including the fleet management services. Cleaning Excellence looks at a comprehensive range of variables such as labour costs, time allowances and spatial parameters, to determine the most cost effective solutions based on Nilfisk's industry-leading machines and expertise.

### FINANCIAL FLEXIBILITY

Financial Flexibility enables you to select the ideal financing solution for your specific situation: machine purchase, financial leasing, long-term rental and short-term rental are all options.

### SERVICE LEVEL ASSURANCE

Service Level Assurance is all about backing the products we provide with superb industry-leading service and support. The goal is to keep your downtime to an absolute minimum. As your partner at every stage of the process, Nilfisk offers unrivaled customer care to help ensure effective cleaning results in an efficient way.

### FLEET MANAGEMENT

Systematic management of your cleaning processes enables you to view the bigger picture and the smaller details. Our Fleet Management programme tracks and gathers data for more efficient planning. It will help reduce the total cost of cleaning and improve service levels by the implementation of three innovative solutions: QR-codes, Total Machine Overview and TrackClean<sup>™</sup>.

**FINANCIAL** 

**FLEXIBILITY** 

**CLEANING** 

**EXCELLENCE** 

SERVICE LEVEL ASSURANCE

FLEET MANAGEMENT

### GET HIGH SUCTION POWER FROM HIGH FILTER QUALITY

Nilfisk vacuum cleaners are designed with your operator in mind. They have a compact design, are easy to use, highly manoeuvrable and sturdy in order to ensure you reliable use year after year. Furthermore, our high quality filters ensure powerful suction and efficient filtration.



### LOW ENERGY CONSUMPTION

The prestige of the Nilfisk design is recognised worldwide. In addition to their special designs, Nilfisk vacuum cleaners are all quiet and offer you powerful vacuuming with low energy consumption.

### POWERFUL AND RELIABLE NILFISK MAIN MOTORS

The Nilfisk motors are robust and tough with very powerful vacuuming capacity and low sound levels. They are based on an industrial design dedicated to professional cleaning. An unprotected vacuum motor, however powerful it may be, has a limited lifespan. To protect it, it needs to be fitted with a good main filter that holds the particles and prevents the motor from being damaged.

### LOW NOISE LEVEL WILL HELP YOU SAVE ON CLEANING COSTS

Daytime cleaning has always made sense. But previously noisy, cumbersome cleaning equipment made it impractical. Due to well-designed and low-noise Nilfisk vacuum cleaners, daytime cleaning is not only possible, it is the smart thing to do!

# IMPROVE YOUR INDOOR ENVIRONMENT WITH THE EFFECTIVE NILFISK RANGE OF FILTERS

A filtration system is defined as a series of successive stages for retaining the dust: the bag, the main filter, the exhaust filter. Nilfisk has one of the broadest range of filters in the world. The HEPA filter holds 99.95% of 0.1 micron particles. The ULPA filter holds up to 99.9995%. It is used in high risk areas where particle discharge into the atmosphere has to be controlled.

### 

D 5 FLY
U500
U 355-2/455-2
U 700A
L200
L500
ccessories

### THE PERFECT VACUUM CLEANER IS GOOD BUSINESS

Your choice of vacuum cleaner will vary depending on the use, the operator and the surrounding environment. Whichever model you choose, we guarantee reliability as well as user- and eco-friendly productivity. Find the vacuum cleaner that meet your needs in the following product selector.

### SUGGESTED APPLICATIONS AND INDUSTRIES

			Dry dus	Up-rights					
Vacuum cleaner model	VP300 Eco	VP300 HEPA	VP600	GD 930	VL200	GM 80P	VU500	GU 355/ 455	GU 700A
		A						11 11 200	
CONTRACT CLEANING (OFFICES, BANKS ETC.)	•	٠	٠	•	•	•	•	•	•
HOTELS, RESTAURANTS & CATERING	•	٠	٠	•	•	•	٠	•	•
PUBLIC BUILDINGS (SCHOOLS, HOSPITALS ETC.)	•	٠	•	•	•	•	•	•	•
RETAIL	•	•	•	•	•	•	٠	•	
AUTOMOTIVE & TRANSPORTATION					•	•			
BUILDING & CONSTRUCTION					•				
MANUFACTURING					•	•			
AGRICULTURE					•				
WET PICK-UP					•				
SMALL AREA CLEANING (LIGHT - MEDIUM DUTY)	•	٠	•	٠	•	•	•	•	
LARGE AREA CLEANING (MEDIUM - HEAVY DUTY)			•	•		•	•	•	•
OPEN SPACED CLEANING (HEAVY DUTY)									•
HARD TO REACH AREAS									
HAZARDOUS DUST (L, M & H-CLASS, ASBESTOS)						•			
ATEX ZONE 22 (EXPLOSIVE DUST)									
FLOOD PUMPING									

### **KEY FEATURES / BENEFITS**

			Dry due	Up-rights					
Vacuum cleaner model	VP300 Eco	VP300 HEPA	VP600	GD 930	VL200	GM 80P	VU500	GU 355/ 455	GU 700A
HEPA FILTER - STANDARD OR OPTIONAL		•	•	•	•	•	•	•	
BATTERY									
BAGLESS	•				•	•			
REDUCED SOUND LEVEL	•	•	•	•					
LIGHT WEIGHT	•	•							
PORTABLE									
DUAL-MOTOR - POWER BOOST					•		•	•	•
FILTER CLEANING SYSTEM									
HIGH FILLING CAPACITY	•	•	•	•	•				•
ATEX CERTIFIED									
TWO-SPEED/ VARIABLE SPEED			•	•	•				
HEAVY DUTY CONSTRUCTION				•	•	•			
"GREEN" POWER SUPPLY	•			•					
PRICE-FIGHTER	•								

		SUGGESTED APPLICATIONS AND INDUSTR				NDUSTRIES		
		Portable				Wet & dry		
Vacuum cleaner model	GD 5/10	GD 5 Battery	UZ 964	VL500	IVB 3	IVB 5 Series	IVB 7	IVB 9 Series
	1		Ø		×.			Â
CONTRACT CLEANING (OFFICES, BANKS ETC.)	•	•	٠	•		•		
HOTELS, RESTAURANTS & CATERING	•	•	•	•		•		
PUBLIC BUILDINGS (SCHOOLS, HOSPITALS ETC.)	٠	•	•	•	•	•	•	•
RETAIL	•	•	•	•				
AUTOMOTIVE & TRANSPORTATION	•	•	•	•	•	•	•	•
BUILDING & CONSTRUCTION				•	•	•	•	•
MANUFACTURING				•	•	•	•	•
AGRICULTURE				•		•	•	•
WET PICK-UP				•	•	•	•	•
SMALL AREA CLEANING (LIGHT - MEDIUM DUTY)	•	٠	•		•	•		
LARGE AREA CLEANING (MEDIUM - HEAVY DUTY)	٠			•		•	•	•
OPEN SPACED CLEANING (HEAVY DUTY)				•			•	•
HARD TO REACH AREAS	•	•	•					
HAZARDOUS DUST (L, M & H-CLASS, ASBESTOS)					٠	•	•	٠
ATEX ZONE 22 (EXPLOSIVE DUST)							•	•
FLOOD PUMPING				•				

### SUGGESTED APPLICATIONS AND INDUSTRIES

### **KEY FEATURES / BENEFITS**

		Portable				Wet & dry		
Vacuum cleaner model	GD 5/10	GD 5 Battery	UZ 964	VL500	IVB 3	IVB 5	IVB 7	IVB 9
HEPA FILTER - STANDARD OR OPTIONAL	•		•	•	•	•	•	•
BATTERY		•						
BAGLESS				•	•	•	•	•
REDUCED SOUND LEVEL		•	•		•	•	•	
LIGHT WEIGHT	•		•		•			
PORTABLE	•	•	•					
DUAL-MOTOR - POWER BOOST				•				•
FILTER CLEANING SYSTEM					•	•	•	•
HIGH FILLING CAPACITY				•		•	•	•
ATEX CERTIFIED							•	•
TWO-SPEED/ VARIABLE SPEED				•	•	•	•	•
HEAVY DUTY CONSTRUCTION				•	•	•	•	•
"GREEN" POWER SUPPLY		•	•					
PRICE-FIGHTER								

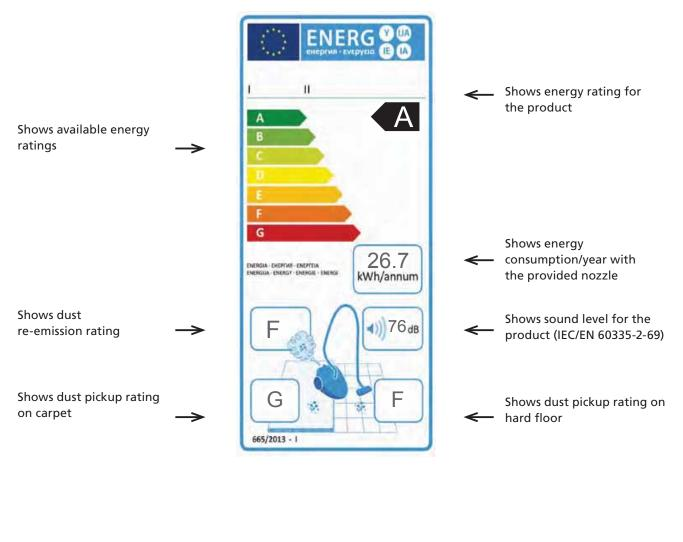
The energy label makes it easy for you to compare and understand the energy consumption and performance of commercial vacuum cleaners. The new EU regulations help you choose the correct vacuum cleaner for your specific application by classifying performance on dust pick up on both hard and carpeted surfaces. Furthermore the sound level and dust re-emission rating is also included to assist in sourcing the vacuum cleaner best suited to your demands. You can see how to read the label below:

### Our responsibility as a manufacturer:

- From 1st September 2014 to deliver a product that adheres to the new legislation
- Clearly display the energy label (it will be enclosed in box and attached to outer box)
- Show the energy class on all customer communication, websites, brochures and user/service manuals

### **Distributors Responsibility:**

- Distributors have to ensure that each vac bears a label at point of sale
- The label has to be placed in proximity to the displayed vac at point of sale label can be placed on the packaging box
- Communicate the energy class in advertising and sales material









### VP300 ECO

### A basic, well-built thoroughly reliable unit

- Low noise level of 50 dB(A)\* creates less disturbance and enables daytime cleaning
- Eco friendly 900w fan unit allows us to reduce power by 25% yet still achieve an excellent cleaning efficiency
- Weighs just 5.2 kg\*(machine only)for easy portability Best in class filling capacity.10 litre container with 8 litre dust bag net filling
- Entire machine, including hose and wand, can be carried safely and comfortably in one hand
- Superbly designed for simplicity and effective cleaning at an economic price

The Nilfisk VP300 Eco is a basic, well-built, thoroughly reliable unit that can be relied upon to do the job day in day out. It is ideal for cleaning offices, hotel rooms, retail outlets, and similar light to medium duty applications.

### VP300 HEPA

### Certified HEPA filter. A basic, well-built, thoroughly reliable unit

- Certified HEPA filter
- Orange detachable cord for safety and easy maintenance
- Best in class filling capacity, which means less time spent changing dust bags
- Weighs just 5.3 kg\* making it easy to move fromplace to place
- Low sound pressure level of just 50 dB(A) makes this vacuum suitable for daytime cleaning
- Secure accessory and power cord storage and rear mounted tool parking

The Nilfisk VP300 HEPA is the latest member of the VP300 series of basic commercial vacuum cleaners, suitable for everyday cleaning of light to medium duty applications such as offices, hotel rooms, retail stores, etc.



DESCRIPTION	VP300 ECO	VP300 HEPA	
ltem no.	107410436	107410442	
Energy efficiency class			
Annual energy consumption (kWh/annum)	35	29	
Dust pick up on carpet	D	na	
Dust pick up on hard floor	С	D	
Dust re-emission class	G	F	
Sound power level dB(A) IEC/EN 60335-2-69	67	67	
Rated power (W)	900	900	
Suction power end of tube (W)	200	200	
Airflow (l/sec)	32	32	
Vacuum at nozzle (kPa)	23	23	
Dust bag capacity (l)	10	10	
Length x width x height (cm)	39.5x34x39	39.5X34X39	
Weight (kg)	5.2	5.3	

# COMMERCIAL VACUUM CLEANERS



### VP600

### Efficient and Energy Saving Cleaning Performance

- 350/800 w fan unit with an A rated Energy Labelling
- Dual speed function for optimised power consumption and cleaning performance
- HEPA exhaust filter as standard
- New magnetic closing of dust compartment securing high reliability
- Available with standard cord, detachable cord or cord rewind
- Best in class sound quality

Nilfisk VP600 offers a wide range of features to choose from and you can find exactly the variant that fits your specific cleaning job. Choose the cord solution that suits you and enjoy the user friendly design with smart parking of accessories for better ergonomics. The dual speed function and low sound level makes the machine ideal for daytime cleaning in hotels, restaurants, offices and institutions. HEPA filter is standard to ensure a clean work environment.



The durable and easy to use cord rewind sends you off to the next cleaning task within a second – saving you time and energy.



DESCRIPTION	VP600 BASIC	VP600 STD2	VP600 STD3	
ltem no.	107412037	41600805	107412045	
Energy efficiency class	A	A		
Annual energy consumption (kWh/annum)	23	15	15	
Dust pick up on carpet	D	В	В	
Dust pick up on hard floor	na	E	E	
Dust re-emission class	А	A	A	
Sound power level dB(A) IEC/EN 60335-2-69	71	66/71	66/71	
Rated power (W)	800	350/800	350/800	
Suction power end of tube (W)	175	75/175	75/175	
Airflow (l/sec)	30	24/30	24/30	
Vacuum at nozzle (kPa)	22	15/22	15/22	
Dust bag capacity (l)	8	8	8	
Length x width x height (cm)	48x30x27	48x30x27	48x30x27	
Weight (kg)	7	7	8	



### GD 930

# One of the quietest tub vacuum cleaners on the market ideal for daytime cleaning

- Excellent sound level
- Outstanding durability with sturdy steel container
- High quality components
- High filling capacity with a 15 litre dust bag
- 800w fan unit for low energy consumption

Nilfisk GD 930 is a world class dry vacuum cleaner for effective daily cleaning of large areas. GD 930 is the reliable, rugged and stable choice for demanding cleaning applications in hotels, schools, offices and hospitals.



### UZ964 ERGOCLEAN

### Cleaning in crowded areas - solving your problems

- Machine weighs only 2,9 kg, and rests comfortably on operator's hips
- Left or right hand operation
- HEPA filter and a wide range of nozzles for special applications are available

The obvious choice for vacuum cleaning in theatres, cinemas, shops and coaches and a great complementary duster. UZ964 ERGOCLEAN makes cleaning in hard-to-navigate places easy.



DESCRIPTION	GD 930	GD 930Q	UZ 964
Item no.	107410414	107410421	107410423
Energy efficiency class	D	B	
Annual energy consumption (kWh/annum)	42	32	22
Dust pick up on carpet	D	E	na
Dust pick up on hard floor	D	D	D
Dust re-emission class	G	G	G
Sound power level dB(A) IEC/EN 60335-2-69	71	66	75
Rated power (W)	1000	800	700
Suction power end of tube (W)	270	235	160
Airflow (l/sec)	35	23-30	28
Vacuum at nozzle (kPa)	23	21,5	19
Dust bag capacity (l)	15	15	2,2
Length x width x height (cm)	45x39x33	45x39x33	37x21x20
Weight (kg)	7.5	7,5	2,9

# COMMERCIAL VACUUM CLEANERS





### GD 5/10 BACK PACK

# Lightweight back pack vacuum cleaner designed for operator comfort, reducing fatigue. Effortless cleaning in noise sensitive areas

- Low sound level for operator comfort and cleaning in noise sensitive areas
- Good filtration with HEPA filter option
- Suitable for left or right handed use
- Containers in different sizes to fit the application
  - 15 metre detachable cable with safety release saves time moving to other power sockets
  - Lightweight vacuum cleaner and a harness that is ergonomically designed reduce fatigue

There are many things that should be present in a good backpack vacuum cleaner. It should be light in weight, with even weight distribution, and the noise level must be as low as possible.

### GD5 Fly

### Compact and ergonomic back vac, specifically for vacuum cleaning aircraft

- HEPA Filter optimising air quality
- Premium harness for increased user comfort
- Aluminium telescopic tube for light weight adjustable cleaning demands
- High quality nozzles for maximum cleaning efficiency and performance
- Compact design for working in confined areas

Based on the highly successful GD5 platform, the GD5 Fly has been developed expand the back vac portfolio to provide a machine that will support our customers to quickly and thoroughly vacuum clean aircraft.



DESCRIPTION	GD 10	GD 5	GD 5 BATTERY COMPLETE	GD5 FLY
Item no.	107410454	107410452	906 0650 060	107410451
Energy efficiency class	E	E	na	B
Annual energy consumption (kWh/annum)	50	48	na	29
Dust pick up on carpet	E	E	na	E
Dust pick up on hard floor	D	D	na	F
Dust re-emission class	F	F	na	E
Sound power level dB(A) IEC/EN 60335-2-69	78	78	na	78
Rated power (W)	1300	1300	400	800
Suction power end of tube (W)	240	240	100 +/- 10	126
Airflow (l/sec)	40	40	30	29
Vacuum at nozzle (kPa)	23	24	20	23
Dust bag capacity (l)	10	5	5	5
Length x width x height (cm)	38x29x59	38x26x57	38x33x70	38x26x57
Weight (kg)	4.6	4.2	5.2	4.2





### VU500

### Nilfisk VU500 is offering you exceptional cleaning performance

- Quick release cord clip
- Detachable power cable removal for quick service
- Standard certified H13 H.E.P.A. filter
- Tools-free brush removal
- Quiet operation at 68 dB A

VU500 delivers exceptional cleaning performance in an easy to use, easy to maintain upright vacuum that is designed to withstand stringent environmental requirements. Automatic, self-adjusting brush height ensures proper cleaning performance and maximum productivity when cleaning different floor surfaces.

### GU355 DUAL / GU455-DUAL

# Our upright design cleans quickly, quietly and effectively. High-grade filtration and a HEPA filter option on all models

- Flat to the floor design for cleaning under furniture
- Built in extension hose and tube for cleaning hard to reach areas
- Excellent filtration system, HEPA available for all variants
- Adjustable brush height to suit all floor surfaces
- Dust bag is easy to change

The Nilfisk GU series of uprights is designed to clean quickly, quietly and efficiently. With high-grade filtration and a HEPA filter option on all models.



DESCRIPTION	VU500 12	VU500 15	GU 355-2	GU 455-2
Item no.	107413000	107413001	107410446	107410448
Energy efficiency class	D	C		
Annual energy consumption (kWh/annum)	43	34	43	34
Dust pick up on carpet	E	E	E	E
Dust pick up on hard floor	na	na	na	na
Dust re-emission class	С	С	С	С
Sound power level dB(A) IEC/EN 60335-2-69	72	72	79	79
Rated power (W)	1000	1000	1200	1200
Suction power end of tube (W)	130	130	150	150
Airflow (l/sec)	44	44	44	44
Vacuum at nozzle (kPa)	24	24	24	24
Dust bag capacity (l)	4	4	4	4
Length x width x height (cm)	33x31.8x118	33x39x118	33x35.5x121	33x45.5x121
Weight (kg)	8.8	9	8.5	8.5

# COMMERCIAL VACUUM CLEANERS



### GU 700A

### An optimal upright solution for the daily vacuum cleaning of large carpet areas

- 64 cm cleaning path
- 2 vacuum motors
- 1 brush motor
- Built in hose and tube for "hard to reach" areas
- Comes complete with built in accessories

The GU 700A is an optimal upright solution for daily vacuum cleaning of large areas of carpet. It is the right machine to choose when jobs need doing quickly and thoroughly.



### VL200

### Compact and handy wet & dry vacuum cleaner

- Push & Clean filter cleaning technology
- Washable PET fleece filter
- Certified HEPA filter available as an accessory
- MultiFit accessory system with telescopic tube.
- Convenient accessory and cable storage
- Exhaust air blow function
- Stainless steel container option

The Nilfisk VL200 is a compact and easy-to-use wet and dry vacuum cleaner with Push & Clean filter cleaning system and convenient accessory storage. A mobile machine available also with a stainless steel container for the extra tought environments.



DESCRIPTION	GU700A	
Item no.	56330910	
Rated power (W)	2250	
Tank capacity (l)	35	
Suction power end of tube (W)	N/A	
Airflow (l/sec)	52	
Vacuum at nozzle (kPa)	22,2	
Dust bag capacity (I)	35	
Length x width x height (cm)	104x75x97	
Weight (kg)	51	





### VL500-35

### The future of wet and dry vacuum cleaning

- Easy changing of filters with a hinged motor head to protect the machine and speed up the process
- The dual filtration system allows the machine to clean both wet and dry applications without the need to change filter
- Multi fit hose connector, stainless steel tube, accessory storage and nozzle parking

The VL500 series of wet and dry vacuum cleaners is offering performance and reliability that ensure low total cost of ownership and at the same time, has features making daily cleaning tasks easier, faster and safer.

### VL500-55

### The future of wet and dry vacuum cleaning

- Empty the container without having to remove the motor head makes operation fast and easy without risk of damage to critical components
- By transferring the weight as you lift the container, the Nilfisk Ergo Tipping system enables you to empty a completely filled container of fluid without excessive effort
- Easy changing of filters with the hinged motor head protects the machines and speeds up the process
- With the dual filtration system, the VL500 can be used in both wet or dry applications without the need to change filters

The VL500 series of wet and dry vacuum cleaners is offering performance and reliability that ensure low total cost of ownership and at the same time has features making daily cleaning tasks easier, faster and safer.



### **TECHNICAL SPECIFICATIONS**

DESCRIPTION	VL500 35 BDF*	VL500 55-2 EDF**	
Item no.	107405171	107405173	
Rated power (W)	1350	2500	
Tank capacity (I)	35	55	
Suction power end of tube (W)	250	200	
Airflow (l/sec)	48	72	
Vacuum at nozzle (kPa)	20	21	
Dust bag capacity (I)	18	28	
Length x width x height (cm)	46x42x73	66x62x89	
Weight (kg)	12.5	27.5	
Sack filter area (cm²)	-	-	
Wet filter area (cm <sup>2</sup> )	1051	1840	
Cartridge filter area (cm <sup>2</sup> )	2070	4410	

\* BDF = Basic trolley, Dual Filter, \*\*EDF = Ergo trolley, Dual Filter

# COMMERCIAL VACUUM CLEANERS



Winner of three awards in 2013

### VL500-75

### The future of wet and dry vacuum cleaning

- Quick release adjustable push handle for easy and ergonomic maneuvering of the machine
- Emptying the container without having to remove the motor head makes operation fast and easy without risk of damage to critical components
- By transferring the weight as you lift the container, the Nilfisk Ergo Tipping system enables you to empty a completely filled container of fluid without excessive effort
- Easy changing of filters with the hinged motor head protects the machines and speeds up the process
- The VL500 can be used in both wet or dry applications without the need to change filters

The VL500 series of wet and dry vacuum cleaners is offering performance and reliability that ensure low total cost of ownership and at the same time has features making daily cleaning tasks easier, faster and safer.



Easy and fast emptying of container thanks to the unique Ergo Tipping system. Emptying the machine without having to remove the motor head is making daily cleaning easier and faster.







### **TECHNICAL SPECIFICATIONS**

DESCRIPTION	VL500 75-2 EDF**
ltem no.	107405174
Rated power (W)	2500
Tank capacity (I)	75
Suction power end of tube (W)	200
Airflow (l/sec)	72
Vacuum at nozzle (kPa)	21
Dust bag capacity (l)	44
Length x width x height (cm)	66x62x103
Weight (kg)	28.5
Sack filter area (cm <sup>2</sup> )	-
Wet filter area (cm <sup>2</sup> )	1840

\*\*EDF = Ergo trolley, Dual Filter



# **OVERVIEW OF ACCESSORIES**



**NOZZLES** Upholstery nozzle, round brush, crevice nozzle



**FLOOR NOZZLES** Combination and multi surface nozzles



**ELECTRO NOZZLE** For use on carpets



**DUST BAG** Synthetic



**DUST BAG** Paper bags



WET AND DRY FILTER For VL500 series



MAIN FILTER KIT



**SACK FILTER** For GD 1000 series



**TUBES** Chrome, steel, aluminium. Telescopic or basic



**COVER HEPA** For VL500 series



HEPA FILTER For GD 930



**CHARGER AND BATTERIES** For GD 5 Battery



HOSE For GD 930

# GET A SAFER, CLEANER AND MORE PRODUCTIVE WORKING DAY, WHO ELSE KNOWS YOUR APPLICATION BETTER, WORLDWIDE?

Nilfisk industrial vacuum solutions provide industrial vacuums, pneumatic conveyors, centralised vacuum systems and high power vacuums for any kind of application in all industrial sectors, specific products lines are then developed for machine manufacturers, pharmaceutical and food industry. Discover the full range of vacuum products on industrial-vacuum.nilfisk.co.uk /.ie to find the best solution make your company, safer, cleaner and more efficient.







### **INDUSTRIAL VACUUMS**

Industrial vacuums are one of the most flexible industrial tools which can add high value to production processes in many industrial segments. You can choose between more than 40 base models, which when different versions are taken into account, make a catalogue of more than 500 industrial vacuums.

Special versions are available: ATEX models with certified motors and electrical systems, with EEX d II BT5 protection for substances or areas with explosion risks; machines with absolute HEPA filtration systems with 99.995% efficiency and tested by the MPPS method; machines equipped with special filters for all types of treated substances and stainless steel versions for recovering all substances, even corrosives ones.

Customers and international bodies continuously attest the quality of Nilfisk industrial vacuums: the company has obtained important technical certifications and quality marks including TUV, ATEX, GS, EX among the others.

### PNEUMATIC CONVEYORS

Pneumatic conveyors are an effective method to move dust and granules. They automate production, moving dust or granules from containers to machine tools. Employed to feed mixers, reactors, vibrating screens, granulators, capsule machines, compressors and blistering machines. Pneumatic conveyors speed up the production process maintaining an healthy and safe environment.

### CENTRALISED VACUUM SYSTEMS

A centralised vacuum system is composed of a suction unit, a filtration unit and a pipeline network.

Designed to clean a wide range of production surfaces, the centralised vacuum system saves time thanks to simultaneous suction from various production areas.

The fast disposal of waste, through different automatic emptying systems, drastically reduces time spent both cleaning and waste recycling.

# INDUSTRIAL VACUUM SOLUTIONS



### **HIGH POWER VACUUMS**

Nilfisk high power vacuums range from 22 up to 55 kW power. They are ideal for collecting large quantities of heavy material mainly in foundries, cement plants, steel works, incinerators plants, in general wherever there are large quantities of waste.

All models in the range have been designed to comply with safety regulations for the operators and their environment, they are easy to move from one area to another by using a fork lift or overhead crane. Nilfisk can also offer a wide range of hoppers and unloading/storage systems for all production requirements.

### THE SERVICE

Having easy and quick access to professional service is another key factor in running your operations smoothly, predictably, and with maximum uptime. That is why we are highly committed to delivering our Service Solutions to you. Nilfisk Service Solutions not only provide fast and reliable back up in the event of a breakdown. They also provide the reassurance of scheduled maintenance visits from our trained technicians. You can be rest assured that your machines will run at their optimum throughout their lifetime – and keep your business performing at its best.





TABLE OF CONTENTS - INDUSTRIAL VACUUM CLEANERS	
GM 80P	IVB 965 SD XC
IVB 3	IVB 7X ATEX Type 22
IVB 5/7 series	IVB 995 ATEX
IVB 961-0L	Accessories

Please see more information about industrial vacuum solutions on industrial-vacuum.nilfisk.co.uk/ie



### GM 80P

### **GM 80P Industrial Vacuum**

- Impressive 2100 cm<sup>2</sup> main filter for even and stable airflow and vacuum, even after long use
- Lightweight but built for years of heavy duty cleaning
- Virtually indestructible aluminium container
- HEPA/ULPA filters optional
- Bagless operation possible
- Comes complete with hose and tubes, optional selection of nozzles available to cover many applications

Vacuum cleaner for users needing great suction power and ease of use.

### IVB 3H

### Approved for work with H Class hazardous dust.

- Safety vacuum cleaner for dustclass H
- Push&Clean filter cleaning technology
- SoftStart.
- Speed control to suit a variety of dusts
- Auto On/Off, in combination with power tools
- NOTE EU PLUG FITTED

The IVB 3H represents a new possibility of achieving superior suction power in a compact and flexible solution. Silent, small and mobile. This vacuum cleaner is approved for dealing with hazardous dusts available in H class.



DESCRIPTION	GM 80P	IVB 3-H	
Item no.	107410427	302001889	
Ip protection class	IP20	IPX4	
Dust class	L	Н	
Rated power (W)	1200	1200	
Suction power end of tube (W)	270	270	
Airflow without hose (l/sec)	38	60	
Vacuum max (kPa)	20	23	
Container capacity (I)	12,25	27	
Main filter area (cm <sup>2</sup> )	2100	8000	
Inlet (mm)	38	50 multifit	
Length x width x height (cm)	39x30x41	39x38x57	
Weight (kg)	5	10.6	

# INDUSTRIAL VACUUM CLEANERS



### IVB5H

### Industrial health & safety vacuum cleaner H Class hazardous dust

- Safety vacuum cleaner for dustclass H
- XtremeClean filter cleaning system.
- SoftStart.
- Auto On/Off In combination with power tools.
- NOTE EU PLUG FITTED

The IVB 5His equipped with the XtremeClean system that cleans your filter automatically while you work.

### IVB 961-0L

### A versatile, high-performance unit for demanding day-in/ day-out vacuumings

- Two motor industrial performance
- Washable PET Fleece, big surface filter for high efficiency and low maintenance costs
- Push & Clean filter cleaning system for high efficiency
- Stainless steel tiltable and removable 70 L container for easy handling and disposal
- Complete package with 38 mm accessories with stainless steel tubes and 400 mm wet&dry floor nozzle
- 10 meter cable for a large working radius
- Applicable for wet & dry pick up by reliable floating system
- Robust fleece filter bag standard

Whether it's a factory floor or warehouse loading dock, when spills happen they need to be cleaned quickly and effectively. Apart from the mess, unattended spills can create a hazard that can prove both dangerous and costly.





DESCRIPTION	IVB 5-H	
ltem no.	302001891	
Ip protection class	IPX4	
Dust class	Н	
Rated power (W)	1200	
Suction power end of tube (W)	270	
Airflow without hose (l/sec)	60	
Vacuum max (kPa)	23	
Container capacity (I)	45	
Main filter area (cm <sup>2</sup> )	10000	
Inlet (mm)	50 multifit	
Length x width x height (cm)	50,6x 47,6x65,5	
Weight (kg)	16.7	





## IVB 965 SD XC/ IVB 965 - 2H/M SD XC

### For heavy-duty industrial cleaning and hazardous dust collection

- Two motor industrial performance
- Xtreme Clean fully automatic filter cleaning system for high efficiency also in H class
- Big surface filter for high efficiency and low maintenance costs
- Stainless steel sit down container for easy handling and disposal
- 10 metre cable for a large working radius
- Disposal bag standard

The tougher the cleaning, the better the vacuum cleaner needs to be. This is why so much thought has gone into the design of the IVB 965-21 SD. With 7200 ltr. per minute of air flow, and 3000 W of maximum power, it is capable of fast, productive cleaning of dirt, metal chips and liquid spills.

### IVB 7X - ATEX TYPE 22

### Health & Safety Wet & Dry vacuum cleaner for ATEX Zone 22 explosive dust

- Safety vacuum cleaner for dustclass M
- ATEX Zone 22 approved single phase vacuum cleaner
- EC drive motor technology, long life / ATEX applications
- 'Tilt or Lift Out' container emptying. The 70 litre stainless steel container can be easily tilted in the frame or lifted off for emptying. NOTE EU PLUG FITTED

The IVB 7X M class is equipped with the unique EC drive motor system. This ensures a long product lifetime and use in ATEX zone 22 areas.

The IVB 7X is approved according to ATEX directive 94/9/EC for the use in Z 22.







DESCRIPTION	IVB 965-0L	IVB 965-2H/M	IVB 7-M	IVB 7-M
Item no.	302002916	302002917	302001895	302002305
Ip protection class	IPX4	IPX4	IP54	IP54
Dust class	L	H/M	M	M
Rated power (W)	2x1200	2x1200	1200	1200
Suction power end of tube (W)	270	270	270	270
Airflow without hose (I/sec)	120	120	56	56
Vacuum max (kPa)	23	23	25	70
Container capacity (l)	50	50	70	3000
Main filter area (cm²)	7800	7800	3000	25
Inlet (mm)	50 Multifit	50 Multifit	50 type 22	50 type 22
Length x width x height (cm)	61.5x69x99	61.5x69x99	58x60,5x97	58x60,5x97
Weight (kg)	45	45	27.2	27.2

# INDUSTRIAL VACUUM CLEANERS



### IVB 995 ATEX TYPE 22

### Health&Safety Wet&Dry vacuum cleaners for ATEX Zone 22 explosive dust

- Industrial specifications, robust construction, and powerful... the definition of IVB 9
- Approved for ATEX Zone 22,M andH Class
- 2 Brushless EC (Electronic Controlled) motors
- Two motor Industrial performance
- XtremeClean fully automatic filter cleaning system for high efficiency in H and M Class
- Big surface H Class filter for high efficiency and low maintenance costs
- Stainless Steel SitDown container for perfect handling and disposal
- 10 meter cable for a large working radius
- Disposal and Safety filter bag standard

The IVB 995-0H/M SD XC TYPE 22 is the most powerful two-motorvacuum cleanerthat is approved to be used for both Mand H-Class dust in Zone 22 environments. Featuring XtremeClean filter cleaning and a Stainless Steel SitDown container. The perfect concept for Industrial use where safety is a must.



The optional forklift device helps you to empty the container and saves back strain







DESCRIPTION	IVB 995 ATEX TYPE 22
ltem no.	302002919
Ip protection class	IP 54
Dust class	H/M
Rated power (W)	2x1100
Suction power end of tube (W)	270
Airflow without hose (l/sec)	120
Vacuum max (kPa)	23
Container capacity (I)	50
Main filter area (cm²)	10000
Inlet (mm)	50 Type 22
Length x width x height (cm)	61.5x69x99
Weight (kg)	45

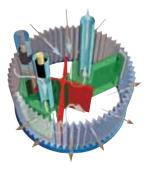
# RETAIN EFFICIENCY AND REDUCE COSTS WITH A CLEAN FILTER

Nilfisk-Advance has developed two filter cleaning systems that retain suction power, prolong filter lifetime and minimise downtime. The result is high performance coupled with time and cost efficiency. You can choose between two filter systems that are either semi-automatic or full-automatic:



# Push&Clean

With Push&Clean technology you maintain high suction performance. Simply block the inlet fitting or the hose, and then push and release the filter cleaning button. Powerful air pulses now enter and clean the filter gently, allowing you to get back to work in no time.



# **Xtreme**Clean

With XtremeClean technology you probably get the best filter cleaning system ever seen on the market – it is extremely efficient and full-automatic. All you need to do is start the vacuum cleaner. The filter is automatically cleaned every 15 or 30 seconds while you work. No interruption – just constant and high performance. You will find the XtremeClean system in two generations:

### FIRST GENERATION – VALVE CONTROL

The technology is based on a valve controlled system, using reversed air flow to clean the one half of the filter cartridge while you still work with the other half of the filter cartridge. The valve allows the surrounding air to enter into the container, passing through the filter in the opposite direction. The dirt is blasted off the filter, and high performance is maintained.

### **IVB 9 RANGE GENERATION – SERVO MOTOR CONTROL**

The improved XtremeClean generation, used on the IVB 9 range, is based on a servo motor controlled Y-Flap, where the filter has the full surface available all the time during operation. This ensures you an even longer filter lifetime and high performance. The perfect match for the powerful two motor performance machine.



# **Nano**Filter

### NANO-FILTERS FOR WET&DRY CLEANING

To extend high performance of Nilfisk's Wet & Dry vacuum cleaners, we have introduced Nano technology and a re-defined design.

All filter elements in our series of XtremeClean machines (except H-class models) now use a Nano-Fibre Fleece material. In combination with the powerful reversed air pulses, it prevents deep filtration and loss of performance.

With a minimum filtration of 99.9%, you can clean in even the toughest, finest dust applications. Moreover, the Nano-filters are washable to keep maintenance costs at a minimum and high-efficiency cleaning at a maximum.



# **OVERVIEW OF ACCESSORIES**









FIXED FLOOR NOZZLE Type 22, Ø50x600 mm

PIPE CLEANING NOZZLE

FILTER BAG SETS, 5 PCS.

SAFETY FILTER BAG, 5 PCS.



MAC/FLOOR KIT (38MM) Multi fit rubber hose (38mm)



VACUUM CLEANER KIT For special health and safety applications



Ø38mm



**INDUSTRIAL SET** Ø50mm



CHIP SET Ø50mm

### **RELIABLE AND EFFECTIVE CLEANING**

The Nilfisk range of automatic cleaning machines allows you to clean efficiently up to 11,700 m<sup>2</sup> per hour. You can trust us on four priorities when we design and develop the machines – excellent cleaning results, ease of use, maximum lifespan and low maintenance and service costs.



### REDUCE DOWNTIME WITH NILFISK "TOOL-FREE" SYSTEM

The exclusive Nilfisk "tool-free" system allows the operator to check or change the brushes and decks quickly and easily, thus keeping downtime to a minimum and saving money.

Our machines are designed to be easy to maintain, all the main parts can be accessed quickly and directly.

### WE FOCUS ON MAXIMISING YOUR UP-TIME

All Scrubber Dryers have been built for easy maintenance and maximum up-time. This is enhanced by features like:

- easy access to key components like batteries, and vacuum motor
- easy and quick change of squeegee blades, brushes and pads
- no tools needed to change accessories
- easy access to batteries for service; easy to charge

### EFFECTIVE CLEANING WITH A VAST RANGE OF DISCS AND BRUSHES

All discs and brushes are designed to carefully clean many types of floors. Nilfisk scrubber dryers can safely and effectively clean all hard floor surfaces. Nilfisk can advise on the machine, accessory and detergent most suitable for use in your premises. Our machines remove all types of dirt: dust, oil, rubber etc. Nilfisk has the perfect solution for you.

TABLE OF CONTENTS - SCRUBBER/DRYERS	
CA 240/330	.36
CA 340	.36
SC351	. 37
SC400	. 37
SC450	.38
BA 451	.38
SC500	. 39
BA/CA 551/611	.40

Please see more information about scrubber dryers on www.nilfisk.co.uk / nilfisk.ie

# A COMPREHENSIVE RANGE OF ACCESSORIES EXTENDS THE USE OF YOUR SCRUBBER DRYER

- batteries or cable: depends of the environment to clean
- charger on board or not: to charge everywhere you want
- monoblocs or cells in a tray batteries: depends of the running time you need
  cylindrical or flat brush system: depends of the floor and if you need to
- sweep or not • brushes or pads: a large choice to be closed to the cleaning task

### OPTIMAL COMFORT FOR THE OPERATOR WITH THE PATENTED CLEAR-VIEW™ SYSTEM

An analysis of the Nilfisk machine reveals that the ergonomic design offers the required comfort to the operator, thus reducing stress and work absenteeism. For example, the ClearView<sup>™</sup> system, patented by Nilfisk, offers the operator a wide field of vision, allowing him to control all functions without the need to dismount from the machine. Other features are also critical, such as accessible controls, easy to drive steering wheel and adjustable driving seats. Prioritising safety and user friendliness is our primary concern when developing new cleaning solutions.

BA 651/751/851	
SC800	
SC1500	
BR 652/752	
BR 755/755C/85543	
BR 850/1050S	
BR 1100S/1300S	
SC8000	
Accessories	

# SOMETIMES IT TAKES MORE THAN WATER. IT TAKES ECOFLEX.

Clean with detergent or green with just water? We say both. Nilfisk-Advance has perfected the art of sustainability and efficiency. Result: green meets clean in the superior and customizable Ecoflex – the smartest way to go.

### GREEN CLEANING WAS NEVER EASIER

Own

Ecoflex brings you high cleaning performance using fewer resources. Ecoflex offers you the option to clean with just water – or with minimum detergent. It takes just one touch to choose between different cleaning intensity levels for the perfect green and efficient combination of water, brush pressure and detergent dosage as low as 0.3 percent.

### SAVE MONEY AND RESOURCES

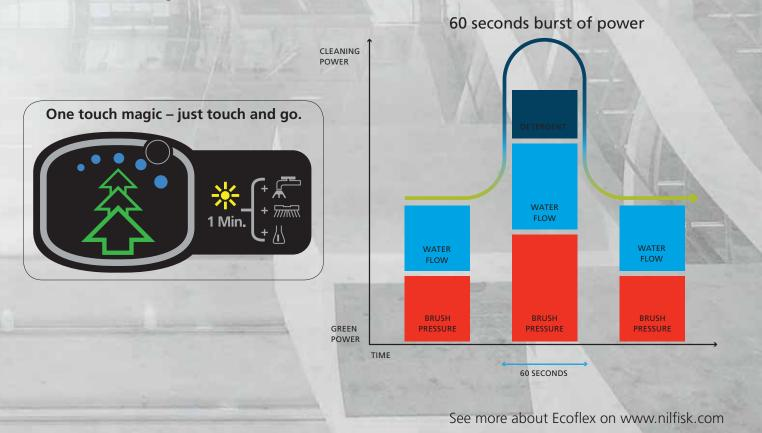
Cleaning green with the Nilfisk Ecoflex system is efficient and eco-friendly. With greater flexibility you will save time, use fewer machines, and reduce water and detergent consumption. Today's increasing demands for cost efficiency are tough to meet, but now you can do more with less.

### FLEXIBILITY BUILT-IN

Different facilities require different cleaning. The Ecoflex system effectively eliminates the need to clean the floor several times over, in order to get those extra dirty patches. By applying just the right blend of brush pressure, water or detergent, the Ecoflex system is your professional and green solution to any cleaning challenge. The Ecoflex system effortlessly switches between cleaning intensity in one, easy pass.



Just push the button for a good, green clean – and push it again to handle dirty patches in one, efficient boost. You can call it one touch magic. We call it Ecoflex.



33

### YOUR COMFORTABLE CHOICE OF HIGH OUTPUT

We have combined reliability, comfortable design and efficient technology in all our high-output scrubber dryers machines. Find the one that meets your needs in the following product selector.

### SUGGESTED APPLICATIONS AND INDUSTRIES

Council de la	Walk-behind									
Scrubber/Dryers model	CA 240/ 330	CA 340	SC351	SC400	SC450	BA 451	SC500	BA/CA 551/551C/ 611	BA 651/751/ 751C/851	SC800
	Å					Q				
OFFICES, BANKS ETC.	•	•	•	٠	•	٠	•			
HOTELS, RESTAURANTS & CATERING	•	٠	•	٠	•					
PUBLIC BUILDINGS (SCHOOLS, HOSPITALS ETC.)	•	•	٠	•	٠	•	٠	•	•	
SMALL SUPERMARKETS / RETAIL	•	•	•	•	•	•	•	•		
LARGE SUPERMARKETS / SHOPPING CENTRES									٠	•
AUTOMOTIVE & TRANSPORTATION					•	•	•	•	•	•
BUILDING & CONSTRUCTION						•	•	•	•	•
MANUFACTURING, WAREHOUSES				•	•	•	•	•	•	•
SMALL AREA CLEANING (LIGHT - MEDIUM DUTY)	•	•	٠	٠	•	٠	•	٠		
LARGE AREA CLEANING (MEDIUM - HEAVY DUTY)								٠	•	•
HARD TO REACH AREAS	•	•	•	•						
INDOOR CLEANING	•	•	•	•	•	•	•	•	•	•

### **KEY FEATURES / BENEFITS**

Scrubber/Dryers model	Walk-behind									
	CA 240/ 330	CA 340	SC351	SC400	SC450	BA 451	SC500	BA/CA 551/551C/ 611	BA 651/751/ 751C/851	SC800
ADJUSTABLE HANDLE		•	•	•					•	
ONE-TOUCH CONTROL PANEL						•	•	•	•	•
ADJUSTABLE BRUSH PRESSURE			•	•	٠	(manual, on bat. version)	(manual, on bat. version)	• (manual, on bat. version)	•	•
CABLE VERSION	•	•		•	•	•	•	٠		
BATTERY VERSION			•	•	•	•	•	•	•	•
ON-BOARD CHARGER			•	•	•	•	•	•	•	•
DISC BRUSH VERSION			•	•	•	•	•	•	•	•
CYLINDRICAL BRUSH VERSION	•	•						•	•	•
ECOFLEX PREPARED						(battery drive variants)	(battery drive variants)	(battery drive variants)	•	•
REMOVABLE SOL TANK	•	•	•							
REMOVABLE RECOVERY TANK	•	•	•							
CLICK ON-OFF BRUSH			•	•	•	•	•	•	•	•
WATER LEVEL INDICATOR				•	•	•	•	•	•	•
AUTOMATIC BRUSH SHUT OFF			•	•	•	(battery drive variants)	• (battery drive variants)	(battery drive variants)	•	٠
DEBRIS TRAY									•	•
STANDARD PU SQUEGEEE BLADES			•	•						

#### SUGGESTED APPLICATIONS AND INDUSTRIES

			Ride-on			
Scrubber/Dryers model	SC1500	BR 652/752/752C	BR 755/755C/855	BR 850S/850SC/ 1050S/1050SC	SC6500	SC8000
		<u>í</u>				
HOTELS, RESTAURANTS & CATERING	•	•				
PUBLIC BUILDINGS (SCHOOLS, HOSPITALS ETC.)	٠	٠	٠	٠	٠	•
SMALL SUPERMARKETS / RETAIL	•	•	٠			
LARGE SUPERMARKETS / SHOPPING CENTRES	٠	•	•	•	٠	•
AUTOMOTIVE & TRANSPORTATION			٠	•	٠	•
BUILDING & CONSTRUCTION			٠	•	٠	•
MANUFACTURING, WAREHOUSES			•	•	٠	•
SMALL AREA CLEANING (LIGHT - MEDIUM DUTY)	•	•				
LARGE AREA CLEANING (MEDIUM - HEAVY DUTY)	٠	•	٠	٠	•	•
INDOOR CLEANING	٠	•	٠	٠	٠	•

### **KEY FEATURES / BENEFITS**

			Ride-on			
Scrubber/Dryers model	SC1500	BR 652/752/752C	BR 755/755C/855	BR 850S/850SC/ 1050S/1050SC	SC6500	SC8000
STEERING WHEEL	•	•	•	•	•	•
ONE-TOUCH CONTROL PANEL	•	•	•	•	•	•
ADJUSTABLE BRUSH PRESSURE	•	•	•	•	•	•
BATTERY VERSION	•	•	•	•	•	
ON BOARD CHARGER (OPTION)	•	•	•	٠		
DISC BRUSH VERSION	•	•	•	٠	٠	
CYLINDRICAL BRUSH VERSION		•	•	•	•	•
ECOFLEX PREPARED	٠	٠	•	(only ecoflex variants)	٠	•
REMOVABLE RECOVERY TANK			•	•		
TILTABLE RECOVERY TANK	•	•			•	•
REMOVABLE RECOVERY LID		•				
WATER LEVEL INDICATOR	•	•	•	•	•	•
AUTOMATIC BRUSH SHUT OFF	•	•	•	•	•	•
BACK-UP WARNING ALARM		•	•	•	•	•
DEBRIS TRAY	•	•	•	٠		٠
SLIDING DECK SYSTEM (NO SIDE SKIRT)		• (disc versions)				
STANDARD PU SQUEGEEE BLADES	•	•				
PU FRONT/REAR WHEELS	•	٠	•	•	٠	

# SCRUBBER DRYERS





## CA240/330

## Your ideal choice for light daily cleaning

- Only compact machines to combine cleaning performance with all surface versatility, including carpets and escalator
- Exceptional brush pressure, thanks to twin scrubbing brushes, specially dedicated for rough surfaces
- All tanks are accessible and removable for easy emptying, solution change and cleaning
- Very low noise level due unique recovery system for dirty water, no vac motor needed

CA240/330 are quick and effective, these cleverly designed multifunction scrubber/dryers make it possible to scrub and dry all surfaces including profile floor and non-slip safety floor, which are very difficult to clean with traditional machines.

# CA 340

### Securing you clean floors in half the time

- Twice as fast as mopping, removes the dirt instead of evening it out
- Unique design permits cleaning under furniture and right to the edge of the floor
- Scrubbing and vacuuming in forward and reverse
- Easily transported
- Machine comes complete with a nylon brush

Nilfisk CA340 is the smart alternative to mopping. An automatic scrubber/dryer leaving your floors spotless. There is no slippery residue and no aching back. The series is perfect for maintenance of hard floor in small areas, e.g. stone, tile, cement, marble, rubber, vinyl, etc.



DESCRIPTION	CA 240	CA 330	CA340
ltem no.	12413100	12413200	L08918955
Voltage (V)	230	230	230/50
Rated power (W)	550	750	1140
Sound pressure level at 1.5 m (dB(A) ISO 3744)	68	68	68
Productivity theoretical/ actual (m <sup>2</sup> /h)	960/480	1360/680	1360/680
Scrubbing width (mm)	240	340	340
Solution/recovery tank (l)	1.2/1.2	1.7/1.7	11/12
Brush/pad diameter (mm)	1 Cyl.	1 Cyl.	1 cyl
Brush pressure (kg)	20	23.5	21
Brush speed (RPM)	650	650	1000
Max speed (km/h)	4	4	4
Length x width x height (cm)	38x34x21	38x44x21	62x40x48
Gross weight (gvw) (kg)	21.2	25.2	49





# SC351

## Next generation in daily small area scrubbing and drying

- Rotating deck enables the unit to scrub and dry going either forwards or backwards
- 27 kg of down pressure for outstanding scrubbing effectiveness
- Powerful brush motor, better suction performance
- A re-designed deck ensures reliability and increased performance with low maintenance costs
- Optima batteries are available offering high productivity, constant performance, lower weight and more environmental friendliness due to the use of less lead
- Easy deck adjustment for perfect traction control
- New squeegee system with better airflow, and patented blade retaining system

Nilfisk SC351 offers both forward and backward scrubbing and drying with an impressive brush pressure of 27 kg. Particularly suitable for cleaning in crowded places, between and behind tables, shelves, furniture and other less accessible areas.

# SC400

### Innovation and Functionality in One

- 43 cm scrub deck and 21 litre tank provide the productivity of a large machine, without sacrificing manoeuvrability and ease of use
- All working functions have been integrated into the new fully adjustable handle, including a LED display to show battery and water levels, electronic flow control, safety switch and an easy to use lever system
- Redesigned squeegee with foot pedal lifting system for comfort and reliability
- The no tool deck adjustment makes it simple to increase/decrease the traction when required, improving the manoeuvrability

The Nilfisk SC400 provides the cleaning capacity and flexibility of a large scrubber dryer but built into a small handy machine, easy to operate and efficient to use.



DESCRIPTION	SC351 FULL PACKAGE	SC400 B	SC400 B FULL PACKAGE	SC400 E
Item no.	41600700	9087325020	41600530	41600510
Voltage (V)	12	24	24	230
Rated power (W)	450	750	750	1650
Sound pressure level at 1.5 m (dB(A) ISO 3744)	64	65	65	70
Productivity theoretical/ actual (m²/h)	1480/890	1720/1035	1720/1035	1720/860
Scrubbing width (mm)	370	430	430	430
Solution/recovery tank (l)	11/11	23/21	23/21	23/21
Brush/pad diameter (mm)	370	430	430	430
Brush pressure (kg)	27	23	23	28
Brush speed (RPM)	140	155	155	150
Max speed (km/h)	4	4	4	4
Length x width x height (cm)	73x47.5x45	123x57x72.5-111.5	123x57x72.5-111.5	123x57x72.5-111.5
Gross weight (gvw) (kg)	73	136	136	123

# SCRUBBER DRYERS





# SC450

## A Simple, cost effective scrubber dryer that makes cleaning easy

- The low noise level enables daytime cleaning for increased efficiency
- Polyethylene corrosion proof rotomolded tank ensures durability
- Automatic squeegee release system when hitting obstacles provides reliable use and extended lifetime of equipment
- Ease of use is supported by automatic vacuum motor shut off when tank is full, just like the brushes and water turns off automatically when in neutral
- Large recovery tank and removable lid for easy cleaning. Fast and hygienic
- Most electrical components are placed in dedicated waterproof box for reliability and safety

In line with the century old Nilfisk tradition, the SC450 combines performance, reliability, productivity and ease of use in a well designed and cost efficient scrubber dryer.

# BA531

#### Silent, compact and easy to manoeuvre ensuring you more productivity

- BA Machines Qualify for up to 28% government Cashback under the new ECA Water Technology Product List (UK only).
- Ecoflex system: complete consumption control without any compromise with cleaning performance
- Ecoflex chemical kit, for automatic and accurate detergent mixing. Offered as an option.
- Low noise level allowing daytime cleaning anywhere, even in noise sensitive areas
- ECO Solution when activated reduces water consumption by 50%
- Adjustable brush pressure

The walk-behind series has retained the best of the former generation, but offers more comfort and productivity in an improved design.







DESCRIPTION	SC450 B	BA 531	BA 531 D	
Item no.	9087370020	908 7142 020	908 7154 020	
Voltage (V)	24	24	24	
Rated power (W)	810	810	1010	
Sound pressure level at 1.5 m (dB(A) ISO 3744)	68	65.8	65.8	
Productivity theoretical/ actual (m²/h)	2120/1272	2120/1275	2385/1435	
Scrubbing width (mm)	530	530	530	
Solution/recovery tank (l)	40/45	40/40	40/40	
Brush/pad diameter (mm)	530	530	530	
Brush pressure (kg)	34	21	21/28	
Brush speed (RPM)	154	135	135	
Max speed (km/h)	4	4	4.5	
Length x width x height (cm)	117.4x76x98	122x54x105	122x54x105	
Gross weight (gvw) (kg)	190	221	238	



ecoflex™

## SC500

## Cost-effective, sustainable and easy to service

- Ergonomic drive paddle and innovative dashboard with display integrated to control all main functions while working
- Smart Key for User & Service: yellow master key to control all settings and grey user key preventing misuse of the machine especially on sensitive floors
- New water flow controlled automatically by the speed of the machine ensuring consistent cleaning and optimised water consumption
- New vacuum insulation system with integrated noise reduction and possibility to work in silent mode makes the machine suitable for daytime cleaning
- Deck lifting with actuator is increasing reliability and productivity as there is one less operation before starting the cleaning job
- The plastic squeegee with patented elastic strap system is lighter and easier to clean.
- Ecoflex system is reducing cost by saving water and detergents
- Superior maneuverability and easy to operate

SC500 is ideal for contract cleaners, hospitals, schools, supermarkets, shops, sport centres, restaurants, hotels and production floors. The scrubber dryer is designed to get the cleaning job done through high performance, ease-of-use, and with great cost-efficiency.



DESCRIPTION	SC500 53B	SC500 53B FULL PACKAGE	
Item no.	ТВА	ТВА	
Voltage (V)	24	24	
Rated power (W)	930	930	
Sound pressure level at 1.5 m (dB(A) ISO 3744)	63 (60) ±3	63 (60) ±3	
Productivity theoretical/ actual (m²/h)	2650/1590	2650/1590	
Scrubbing width (mm)	530	530	
Solution/recovery tank (I)	45/45	45/45	
Brush/pad diameter (mm)	530/508	530/508	
Brush speed (RPM)	155	155	
Max speed (km/h)	5	5	
Length x width x height (cm)	127.7 x 72 x 106.3	127.7 x 72 x 106.3	
Gross weight (gvw) (kg)	129	207	

# SCRUBBER DRYERS



# BA 551/611

### Smarter design lowering your cleaning costs

- Qualifies for up to 28% government Cashback under the new ECA Water Technology Product List (UK Only).
- Ecoflex system: complete consumption control without any compromise with cleaning performanceEcoflex chemical kit, for automatic and accurate detergent mixing. Offered as an option
- Exceptionally low noise level permits cleaning anywhere at any time, even in noise sensitive areas
- Interchangeable brush decks allow choice of 3 different sizes; 53 & 61 cm disc or 51 cm cylindrical
- ECO Solution provides substantial savings in water consumption

The range of walk-behind scrubber/dryers offers more of everything that is important for floor cleaning efficiency: more productivity, more running time, more ergonomic features, more reliability, more options and more cost-effectiveness.



The recovery tank can be tilted for easy cleaning and better access to batteries and detergent solution



DESCRIPTION	BA 551C D	BA 551 D	BA 611 D
Item no.	908 7158 020	908 7155 020	908 7159 020
Voltage (V)	24	24	24
Rated power (W)	1330	1010	1230
Sound pressure level at 1.5 m (dB(A) ISO 3744)	65.8	65.8	65.8
Productivity theoretical/ actual (m²/h)	2860/1720	2970/1785	3420/2055
Scrubbing width (mm)	510	530	610
Solution/recovery tank (l)	55/55	55/55	55/55
Brush/pad diameter (mm)	2xCYL	1/530	2/305
Brush pressure (kg)	26	21/28	21/28
Brush speed (RPM)	570	135	230
Max speed (km/h)	5.6	5.6	5.6
Length x width x height (cm)	125x57x109	132x54x109	131x65x109
Gross weight (gvw) (kg)	258	255	256





# BA 651/751

## Boost your productivity in large area cleaning

- Extremely low noise level (down to 58 dB(A)) makes daytime cleaning viable
  - Combination of up to 71cm scrubbing width, 5.6 km/h speed, and large capacity tanks provide high productivity
  - Sturdy construction, state of the art design and better materials offer more reliability and longer working life
- EDS, Eco Dosage System is available to save both water and detergent costs and to optimise the cleaning process
- Interchangeable brush decks allow a choice of 2 different disc sizes or 71 cm cylindrical
- Optional Ecoflex chemical kit, for automatic and accurate detergent mixing.

More versatility, up to 30% greater productivity, better-than-ever reliability, extremely silent operation, and the most advanced ergonomics available.

# SC800

### Giving you superb results in heavy-duty cleaning

- Powerful brush and vac motors, high down pressure (up to 77 kg), outstanding cleaning and drying performance: the best answer for heavy duty "industrial" cleaning tasks.
- Green oriented: complete consumption control: Ecoflex system, low noise level (only 61dB(A))
- Large 95 litre solution and recovery tanks give extra capacity for longer working time
- The scrub deck is protected with removable covers that prevent damage to walls and doors, while providing easy access for maintenance
- The SC800 is ideal for use in confined spaces. No compromise on the ergonomic level and manoeuvrabili.

The SC800 is designed for maximum performance, easy handling, low maintenance, superb cleaning results and yet it is an eco-friendly solution.





DESCRIPTION	BA 651	BA 751	BA 751C	SC800 71	SC800-71C	SC800-86
Item no.	9087242020	9087243020	9087246020	56112034	56112036	56112035
Voltage (V)	24	24	24	24	24	24
Rated power (W)	1420	1420	1820	1890	1910	1890
Sound pressure level at 1.5 m (dB(A) ISO 3744)	58	58	58	61	61	61
Productivity theoretical/ actual (m <sup>2</sup> /h)	3700/2200	3980/2390	3980/2390	4120/2470	4120/2470	4990/2990
Scrubbing width (mm)	660	710	710	710	710	860
Solution/recovery tank (l)	85/85	85/85	85/85	95/95	95/95	95/95
Brush/pad diameter (mm)	2x330	2x355	2 x 690 Cyl	2X355/355	2CYL	2X430/432
Brush pressure (kg)	32/52	32/52	35	36/77	36	36/77
Brush speed (RPM)	220	220	613	270	840	270
Max speed (km/h)	5.6	5.6	5.6	5.8	5.8	5.8
Length x width x height (cm)	150x60x105	150x60x105	147x60x105	148x78x113	148x78x113	152x88x113
Gross weight (gvw) (kg)	470	470	470	487	492	488



## SC1500

## Innovative stand-on scrubber dryer

- Easy handling. Just step up and go OneTouch scrub ON/OFF switch and two brush pressure settings for securing high cleaning performance
- Intuitive dashboard with user-friendly menu for setting parameters for cleaning conditions and floor type
- 44 litre tank with electronic controlled water flow allows cleaning up to 75 minutes per tank
- Low noise level and a silent mode option, makes it ideal for sound sensitive areas and daytime cleaning
- Up to 3.5 hours battery running time and optional on board charger increase productivity, performance and reliability
- Ecoflex detergent mixing system (optional)

SC1500 is an innovative stand-on scrubber dryer providing you with superior efficiency due to unprecedented ease of use, increased performance, high quality and reliability. It is an investment in Nilfisk quality that will pay off year after year.



A small footprint and yet 51 cm scrubbing power combine performance with easy maneuvering



DESCRIPTION	SC1500	
ltem no.	56104002	
Voltage (V)	24	
Rated power (W)	840	
Sound pressure level at 1.5 m (dB(A) ISO 3744)	61	
Productivity theoretical/ actual (m <sup>2</sup> /h)	2438/1707	
Scrubbing width (mm)	510	
Solution/recovery tank (l)	44/46	
Brush/pad diameter (mm)	510/508	
Brush pressure (kg)	23/40	
Brush speed (RPM)	140	
Max speed (km/h)	Fwd 4.8/Rev. 3.5	
Length x width x height (cm)	123x61x133	
Gross weight (gvw) (kg)	326	



# BR 652/752/752C

### Revolutionary deck system giving you superb performance

- New sliding deck concept; maximum comfort and performance, minimum effort and maintenance
- New squeegee concept; a stable and reliable squeegee for the best pick up performanceEcoflexTM system minimises the environmental impact without compromising performance
- New ergonomic steering wheel concept with all working functions fully integrated
- Patented automatic speed control that significantly increases operator safety
- Super compact design makes cleaning of restricted areas fast and easy
- Low noise mode makes daytime cleaning and cleaning of noise sensitive areas viable

The all-new BR 652/752 series of compact ride-on scrubber dryers from Nilfisk-Advance represents more than just the latest models.



# BR 755/755C/855

### Better ergonomics, better reliability, better cleaning

- Ecoflex system: complete consumption control without any compromise with cleaning performance
- User friendly, waterproof one touch control panel, easy to operate and highly productive
- High manoeuvrability allows cleaning in congested areas
- Adjustable scrubbing pressure ensures better results regardless of the dirt level
- Integrated 3 stage vacuum reduces noise level to just 63dB(A)
- Large battery compartment enables a 360Ah battery tray for more than 4.5 hours run time
- BR 855 Qualifies for up to 28% government cashback under the new ECA Water Technology Product List.

The BR 755/755C/855 is the generation of scrubber dryers, with focus on performance, ergonomics and reliability.







DESCRIPTION	BR652 W/ CHARGER	BR752C	BR752 W/ CHARGER	BR755	BR755C	BR855
ltem no.	20003065	9087264020	20003075	56601014	56601016	56601015
Voltage (V)	24	24	24	24	24	24
Rated power (W)	1500	1900	1500	2040	1920	2160
Sound pressure level at 1.5 m (dB(A) ISO 3744)	60 (57)	60 (57)	60 (57)	63.7	63.7	63.7
Productivity theoretical/ actual (m²/h)	3960/2770	4260/2980	4260/2980	4470/3130	4470/3130	5360/3750
Scrubbing width (mm)	660	710	710	710	710	860
Solution/recovery tank (I)	80/80	80/80	80/80	106/106	106/106	106/106
Brush/pad diameter (mm)	2x330	2 Cyl.	2x355	2x355	2 Cyl.	2x430
Brush pressure (kg)	30/48	35	32/50	40/65/96	27/36/45	40/65/96
Brush speed (RPM)	230	720	230	250	900	250
Max speed (km/h)	6	6	6	6.3	6.3	6.3
Length x width x height (cm)	136x67x120	136x81x120	136x75x120	152x77x131	152x80x131	152x92x131
Gross weight (gvw) (kg)	446	451	448	658	658	658

# SCRUBBER DRYERS





# BR 850S

## Providing you with unique added value benefits in industrial cleaning

- Modular scrub deck system, different scrub deck options and numerous brushes, offers productive cleaning for different floor types.
- Excellent traction through the introduction of high grip, non marking, high wear resistant polyurethane front and rear tyres
- Innovative squeegee concept that provides fast floor drying and maximum pick up
- Cleaning capacity up to 5500 m2/h provides productive and cost effective cleaning of large floor areas

The Nilfisk BR 850S series of ride-on scrubber dryers has long been renowned and praised for it's reliability and working performance. The latest upgrades, however, have now made this superb scrubber dryer even better.

# SC6500

## Your reliable choice for large area cleaning

- Scrubbing width of up to 1300 mm ensuring high productivity
- Water tank capacity of 265 litres enables the operator to work for 1.5 hours before refilling.
- High brush pressure, and effective drying enabled by a powerful vacuum motor.
- AC traction unit reduces the total cost of ownership since the motor is maintenance free and has a high-quality gearbox.
- Low noise level which enables work in noise sensitive areas and during the night.
- OneTouch control makes the driving and controlling the SC6500 easy.
- Ecoflex system is reducing cost by saving water and detergent which is essential when cleaning large areas.

SC6500 is ideal for big supermarkets, warehouses, airports, parking areas, food industries and heavy industries. Choose between scrubbing widths of either 1000 or 1300 mm, and a cylindrical or disc scrubber for both widths.





DESCRIPTION	BR850CS ECOFLEX	BR850S ECOFLEX	SC6500 1100D	SC6500 1100C	SC6500 1300D	SC6500 13000
Item no.	56381011	56381009	56414022	56414023	56414024	56414025
Rated power (W)	2810	2820	4100	4400	5220	4400
Sound pressure level at 1.5 m (dB(A) ISO 3744)	68	68	72	72	72	72
Productivity theoretical/ actual (m²/h)	5430/3800	5430/3800	9000/6300	9000/6300	11700/8190	11700/8190
Scrubbing width (mm)	810	810	1000	1000	1300	1300
Solution/recovery tank (l)	157/157	157/157	265/265	265/265	265/265	265/265
Brush/pad diameter (mm)	2x800	2x405	2x505	2xcyl.	3x432	2xcyl.
Brush pressure (kg)	24/42/70	32/69/113	43/90/145	38/54/90	43/90/145	38/54/90
Brush speed (RPM)	900	250	240	630	225	630
Max speed (km/h)	6.7	6.7	9	9	9	9
Length x width x height (cm)	155x91x135	155x88x135	187x113x148	187x116x148	187x131x148	187x137x148
Gross weight (gvw) (kg)	705	705	1608	1608	1608	1608





# SC8000

### Productive, powerful, green cleaning for large areas

- The widest counter rotating dual cylindrical scrub deck in its class increasing the effiency.
- Time-saving high volume tanks of 380 litres to enable cleaning of more than 9.200 m<sup>2</sup> without refill.
- Safe and easy operation with One-TouchTM control panel, front steering system and clear-ViewTM design providing an excellent view of the floor.
- Environmental friendly for both operator and surroundings with DustGuard<sup>™</sup> misting system improving the dust free cleaning.
- Kubota powered engine means superior reliability with gear driven valve train.
- Reduced maintenance costs as there is no downtime due to repair of belts or chains on the engine.
- Ecoflex system guiding the user to a greener and more cost-effective cleaning mode, limiting the use of water and detergent.

SC8000 offers a more productive, powerful, and greener solution for the scrubbing and wet sweeping of large areas – carried out in the most resource-saving and cost-effective way.



DESCRIPTION	SC8000 1300 D	SC8000 1300 LPG	SC8000 1600 LPG
ltem no.	56108125	56108124	56108126
Sound pressure level at 1.5 m (dB(A) ISO 3744)	83	84	84
Productivity theoretical/ actual (m²/h)	15860/11100	15860/11100	19760/13830
Scrubbing width (mm)	1220	1220	1520
Solution/recovery tank (l)	380/380	380/380	380/380
Brush/pad diameter (mm)	280x1220	280x1220	280x1220
Brush pressure (kg)	55 /110 /180	55 /110 /180	55 /110 /180
Brush speed (RPM)	470	470	470
Max speed (km/h)	13	13	13
Length x width x height (cm)	254x142x147	254x142x147	254x167x147
Gross weight (gvw) (kg)	1730	1730	1834

## ...TRACK YOUR SUCCESS

With TrackClean, you can now initiate proactive improvements into your cleaning schedule. TrackClean gives you 24/7 access to equipment operational data. That means you know exactly what is happening, when it is happening and where it is happening – with every connected machine you can monitor, verify and improve your operational effectiveness.



#### LET YOUR FLEET DO THE TALKING!

TrackClean helps you create reports that ensure you can drive results into your cleaning operation. You don't just receive data about equipment efficiency and effectiveness. You also have the ability to prepare customisable performance and productivity reports that demonstrate that every cleaning task is completed on time, every time.

The TrackClean system monitors fleet operations and transmits the equipment operation data to a secure web portal. The data includes machine working time, machine down time, time of day that each activity occurred, the geographic location of the machine, and as an option can include information about the operator.

#### YOUR BENEFITS

- TrackClean records operational data of your fleet, ensures transparency, and increases your profitability
- TrackClean allows you to intelligently optimise your cleaning program, monitor cleaning performance and reduce cost
- The intuitive Web portal is accessed via your PC, tablet device or smart phone and provides you with a detailed overview of machine activity to help you drive results into your cleaning operation
- Data is available 24/7 ensuring you the possibility to optimise your machine deployment and reduce down-time
- TrackClean notifies you if a machine has not cleaned as planned. This can help reduce your repair costs and down-time.

# ALL THIS AND MORE IS AVAILABLE TO YOU AT YOUR FINGER TIPS 24/7

With the intelligence of TrackClean, you can now link your operation data to cleaning performance and customer satisfaction – this will help ensure your team is delivering the best clean while improving efficiency. The system is available for any battery or engine driven floor care cleaning machine.

# COMBINATION MACHINES

#### **ONE MACHINE – MULTIPLE TASKS**

When the cleaning challenge is tough and diverse, you need a reliable and powerful quality solution. Nilfisk offers you a wide range of innovative and functional combination machines featuring dust-free sweeping, simple operation and easy service and maintenance.



#### FITS YOUR APPLICATION PERFECTLY

Our machines eliminate dust, sweep for debris, spray the cleaning solution, scrub or sweep or do both in a single pass. For indoor use, they can be battery-powered or LPG-driven. And for demanding outdoor tasks, they can be diesel-driven.

#### MORE MOBILITY FOR BETTER CLEANING PERFORMANCE

Large area cleaning in food processing plants, manufacturing facilities, warehouses, airports, exhibition centres and car parks are obvious places for using a Nilfisk-Advance combination machine.

# ENVIRONMENTALLY SUSTAINABLE WITH REDUCED TOTAL COST OF OWNER-SHIP FOR YOUR BENEFIT

Nilfisk has introduced the first HYBRID combination machine reducing your total cost of ownership, including operation, labour and maintenance, while effectively increasing fuel economy and runtime efficiency. With Hybrid technology and Ecoflex<sup>™</sup> we ensure you an environmentally sustainable solution.

#### 

CR	500
Aco	ssories

### WE COMBINE NEEDS WITH SOLUTIONS

Combination machines are designed for simple operation and tough cleaning jobs in processing plants, manufacturing facilities, warehouses, airports, car parks, shopping centres etc. Design and functionality offer a range of product variations to fit your needs and your budget. We have combined reliability with compact and flexible solutions in all our combination machines. Find the one that meets your needs in the following product selector.

### SUGGESTED APPLICATIONS AND INDUSTRIES

Combination model	C\$7000	CR 1500
WAREHOUSES AND DISTRIBUTION CENTRES	٠	٠
MANUFACTURING	•	•
PARKING GARAGES	•	•
FOOD AND BEVERAGE WAREHOUSE AND DISTRIBUTION CENTRES	٠	•
TRANSPORTATION FACILITIES	•	•
AMUSEMENT PARKS AND STADIUM	•	•
BUS TERMINALS	•	•
AIRCRAFT HANGERS	•	•

#### **KEY FEATURES / BENEFITS**

CS7000CR1500ADUSTABLE STEERING AND SEAT•HOPERS SAFETY ARM ASIST•AUTOMATIC SQUEEGE LIFT IN REVERSE•BADIGHTS•EAGONGMIC DRIVER SEAT•DIRECT THROW SWEEPING•VARABLE HIGH DUMP SYSTEM•BLADE CAN BE USED ON 4 EDGES•TWO SIDE BROOMS•TWO SIDE BROOMS•ONTO•DIRECT THROW SWEEPING•VARABLE HIGH DUMP SYSTEM•BLADE CAN BE USED ON 4 EDGES•TWO SIDE BROOMS•OWEN SIDE BROOMS•OWEN SUEP BROOMS•ONTO•ONTO•OUTS SWEEP BROAMS•OUTS SWEEP BROAMS•			
HOPPER SAFETY ARM ASSIST•AUTOMATIC SQUEEGE LIFT IN REVERSE•HEADLIGHTS•ERGONOMIC DRIVER SEAT•DIRECT THROW SWEEPING•VARIABLE HIGH DUMP SYSTEM•BLADES CAN BE USED ON 4 EDGES•TWO SIDE BROOMS•HORN•WET SWEEP BY-PASS•DISC DECK: 3 BRUSHES•DERGT FLAQUEGE•DERGT PROPING•MULTI-FREQUENCY FLIER SHAKER•BERAK-AWAY SQUEEGEE CLIPS•OFFSET PIVOTING DECK•NO TOOLS BRUSH ADJUSTMENT•DISC BRUSH VERSION•AUTOMATIC SOULTION SHUT OFF•PANEL FLIER WITH SHAKER•BACK UP WARNING ALARM•REAK-AWARD•AUTOMATIC SOULTION SHUT OFF•PANEL FLIER WITH SHAKER•BACK UP WARNING ALARM•REAR BUMBER•POWER STEERING•POWER STEERING•		CS7000	CR1500
AUTOMATIC SQUEEGEE LIFT IN REVERSE•HEADLIGHTS•ERGONOMIC DRIVER SEAT•DIRECT THROW SWEEPING•VARIABLE HIGH DUMP SYSTEM•BLADES CAN BE USED ON 4 EDGES•TWO SIDE BROOMS•HORN•HORN•DISC DECK: 3 BRUSHES•DEBRIS TRAY•ECOFLEX PREPARED•MULTI-FREQUENCY FILTER SHAKER•BREAK-AWAY SQUEEGEE CLIPS•OFFSET PIVOTING DECK•HYBRID RONNE•NO TOOLS BRUSH ADJUSTMENT•DISC BRUSH ADJUSTMENT•DISC BUSH SADUTOFF•AUTOMATIC SOLUTION SHUT OFF•PANEL FILTER SHAKER•BACK UP WARNING ALARM•AUTOMATIC SOLUTION SHUT OFF•AUTOMATIC SULTION SHUT OFF•REAK RUMBER•PONEL FILTER SHAKER•BACK UP WARNING ALARM•PONEL FILTER WITH SHAKER•BACK UP WARNING ALARM•POWER STEERING•	ADJUSTABLE STEERING AND SEAT	•	•
HEADLIGHTS•ERGONOMIC DRIVER SEAT•DIRECT THROW SWEEPING•VARIABLE HIGH DUMP SYSTEM•BLADES CAN BE USED ON 4 EDGES•TWO SIDE BROOMS•HORN•OSIDE BROOMS•HORN•DISC DECK: 3 BRUSHES•DISC DECK: 3 BRUSHES•DEBRIS TRAY•ECOFLEX PREPARED•MULTI-FREQUENCY FLITER SHAKER•BREAK-AWAY SQUEEGEE CLIPS•OFFSET PIVOTING DECK•HYBID ENGINE•NO TOOLS BRUSH ADJUSTMENT•DISC BRUSH ADJUSTMENT•AUTOMATIC SOLUTION SHUT OFF•AUTOMATIC SULUTION SHUT OFF•AUTOMATIC SULUTION SHUT OFF•PANEL FLITER WITH SHAKER•BACK UP WARNING ALARM•REAR BUMBER•POWER STEENING•POWER STEENING•	HOPPER SAFETY ARM ASSIST	٠	
ERGONOMIC DRIVER SEAT•DIRECT THROW SWEEPING•VARIABLE HIGH DUMP SYSTEM•BLADES CAN BE USED ON 4 EDGES•TWO SIDE BROOMS•HORN•WET SWEEP BY-PASS•DISC DECK: 3 BRUSHES•DEBRIS TRAY•ECOFLEX PREPARED•MUTT SWEEP ELVER SAMER•BREAK-AWAY SQUEEGEE CLIPS•OFFSET PIVOTING DECK•HYBRID ENGINE•NO TOOLS BRUSH ADJUSTMENT•DISC BRUSH VERSION•ALTOMATIC BRUSH SHUT OFF•ALTOMATIC SOLUTION SHUT OFF•PANEL FILTER WITH SHAKER•BACK LIP WARNING ALARM•REAR BUMBER•POWER STEERING•OWER STEERING•OWER STEERING•	AUTOMATIC SQUEEGEE LIFT IN REVERSE	٠	•
DIRECT THROW SWEEPING•VARIABLE HIGH DUMP SYSTEM•BLADES CAN BE USED ON 4 EDGES•TWO SIDE BROOMS•HORN•WET SWEEP BY-PASS•DISC DECK: 3 BRUSHES•DEBRIS TRAY•ECOFLEX PREPARED•MULT-FREQUENCY FILTER SHAKER•BREAK-AWAY SQUEEGEE CLIPS•OFFSET PIVOTING DECK•HYBRID ENGINE•NO TOOLS BRUSH ADJUSTMENT•DISC BRUSH VERSION•AUTOMATIC SRUSH SHUT OFF•AUTOMATIC SOLUTION SHUT OFF•PANEL FILTER WITH SHAKER•BACK UP WARNING ALARM•REAR BUMBER•POWER STEERING•	HEADLIGHTS	•	
VARIABLE HIGH DUMP SYSTEM•BLADES CAN BE USED ON 4 EDGES•TWO SIDE BROOMS•HORN•WET SWEEP BY-PASS•DISC DECK: 3 BRUSHES•DEGRIS TRAY•ECOFLEX PREPARED•MULTI-FREQUENCY FILTER SHAKER•BREAK-AWAY SQUEEGE CLIPS•OFFSET PIVOTING DECK•HYBRID ENGINE•NO TOOLS BRUSH ADJUSTMENT•DISC BRUSH VERSION•AUTOMATIC SOLUTION SHUT OFF•AUTOMATIC SOLUTION SHUT OFF•PANEL FILTER WITH SHAKER•BACK UP WARNING ALARM•REAR BUMBER•POWER STEERING•	ERGONOMIC DRIVER SEAT	•	
BLADES CAN BE USED ON 4 EDGES•TWO SIDE BROOMS•HORN•WET SWEEP BY-PASS•DISC DECK: 3 BRUSHES•DEBRIS TRAY•ECOFLEX PREPARED•MULTI-FREQUENCY FILTER SHAKER•BREAK-AWAY SQUEEGEE CLIPS•OFFSET PIVOTING DECK•HYBRID ENGINE•NO TOOLS BRUSH ADJUSTMENT•DISC BRUSH VERSION•AUTOMATIC SOLUTION SHUT OFF•AUTOMATIC SOLUTION SHUT OFF•PANEL FILTER WITH SHAKER•BACK UP WARNING ALARM•REAR BUMBER•POWER STEERING•	DIRECT THROW SWEEPING	٠	•
TWO SIDE BROOMS•HORN••WET SWEEP BY-PASS•DISC DECK: 3 BRUSHES••DEBRIS TRAY••ECOFLEX PREPARED••MULTI-FREQUENCY FILTER SHAKER••BREAK-AWAY SQUEEGEE CLIPS••OFFSET PNOTING DECK••HYBRID ENGINE••NO TOOLS BRUSH AJUSTMENT••DISC BRUSH VERSION••AUTOMATIC SOLUTION SHUT OFF••AUTOMATIC SOLUTION SHUT OFF••PANEL FILTER WITH SHAKER••BACK UP WARNING ALARM••REAR BUMBER••POWER STEERING••POWER STEERING••POWER STEERING••	VARIABLE HIGH DUMP SYSTEM	•	•
HORN•WET SWEEP BY-PASS•DISC DECK: 3 BRUSHES•DEBRIS TRAY•ECOFLEX PREPARED•MULTI-FREQUENCY FILTER SHAKER•BREAK-AWAY SQUEEGE CLIPS•OFFSET PIVOTING DECK•HYBRID ENGINE•NO TOOLS BRUSH ADJUSTMENT•DISC BRUSH VERSION•AUTOMATIC BRUSH SHUT OFF•AUTOMATIC SULUTION SHUT OFF•PANEL FILTER WITH SHAKER•BACK UP WARNING ALARM•REAK BUMBER•POWER STEERING•POWER STEERING•OUS STEERING•	BLADES CAN BE USED ON 4 EDGES	•	•
WET SWEEP BY-PASS•DISC DECK: 3 BRUSHES•DEBRIS TRAY•ECOFLEX PREPARED•MULTI-FREQUENCY FILTER SHAKER•BREAK-AWAY SQUEEGEE CLIPS•OFFSET PIVOTING DECK•HYBRID ENGINE•NO TOOLS BRUSH ADJUSTMENT•DISC BRUSH VERSION•AUTOMATIC SOLUTION SHUT OFF•ANNATIC SOLUTION SHUT OFF•BAREAK UP WARNING ALARM•BACK UP WARNING ALARM•POWER STEERING•POWER STEERING•	TWO SIDE BROOMS	•	
DISC DECK: 3 BRUSHES•DEBRIS TRAY•ECOFLEX PREPARED•MULTI-FREQUENCY FILTER SHAKER•BREAK-AWAY SQUEEGEE CLIPS•OFFSET PIVOTING DECK•HYBRID ENGINE•NO TOOLS BRUSH ADJUSTMENT•DISC BRUSH VERSION•AUTOMATIC SQLUTION SHUT OFF•AUTOMATIC SOLUTION SHUT OFF•BAREL FILTER WITH SHAKER•BAREL FILTER WITH SHAKER•BAREL FILTER WITH SHAKER•BAREL PINTER•BAREL FILTER WITH SHAKER•BAREN FILTER WITH SHAKER•POWER STEERING•POWER STEERING•	HORN	•	•
DEBRIS TRAY•ECOFLEX PREPARED•MULTI-FREQUENCY FILTER SHAKER•BREAK-AWAY SQUEEGEE CLIPS•OFFSET PIVOTING DECK•HYBRID ENGINE•NO TOOLS BRUSH ADJUSTMENT•DISC BRUSH ADJUSTMENT•AUTOMATIC BRUSH SHUT OFF•AUTOMATIC SOLUTION SHUT OFF•PANEL FILTER WITH SHAKER•BACK UP WARNING ALARM•POWER STEERING•OWER STEERING•	WET SWEEP BY-PASS	•	
ECOFLEX PREPARED•MULTI-FREQUENCY FILTER SHAKER•BREAK-AWAY SQUEEGEE CLIPS•OFFSET PIVOTING DECK•HYBRID ENGINE•NO TOOLS BRUSH ADJUSTMENT•DISC BRUSH VERSION•AUTOMATIC BRUSH SHUT OFF•AUTOMATIC SOLUTION SHUT OFF•PANEL FILTER WITH SHAKER•BACK UP WARNING ALARM•POWER STEERING•OWER STEERING•	DISC DECK: 3 BRUSHES	•	•
MULTI-FREQUENCY FILTER SHAKER•BREAK-AWAY SQUEEGEE CLIPS•OFFSET PIVOTING DECK•HYBRID ENGINE•NO TOOLS BRUSH ADJUSTMENT•DISC BRUSH VERSION•AUTOMATIC BRUSH SHUT OFF•AUTOMATIC SOLUTION SHUT OFF•PANEL FILTER WITH SHAKER•BACK UP WARNING ALARM•POWER STEERING•OWER STEERING•	DEBRIS TRAY	•	
BREAK-AWAY SQUEEGEE CLIPS       •         OFFSET PIVOTING DECK       •         HYBRID ENGINE       •         NO TOOLS BRUSH ADJUSTMENT       •         DISC BRUSH ADJUSTMENT       •         DISC BRUSH VERSION       •         AUTOMATIC BRUSH SHUT OFF       •         AUTOMATIC SOLUTION SHUT OFF       •         PANEL FILTER WITH SHAKER       •         BACK UP WARNING ALARM       •         REAR BUMBER       •         POWER STEERING       •	ECOFLEX PREPARED	٠	
OFFSET PIVOTING DECK•HYBRID ENGINE•NO TOOLS BRUSH ADJUSTMENT•DISC BRUSH VERSION•AUTOMATIC BRUSH SHUT OFF•AUTOMATIC SOLUTION SHUT OFF•PANEL FILTER WITH SHAKER•BACK UP WARNING ALARM•REAR BUMBER•POWER STEERING•	MULTI-FREQUENCY FILTER SHAKER	•	
HYBRID ENGINE•NO TOOLS BRUSH ADJUSTMENT••DISC BRUSH VERSION••AUTOMATIC BRUSH SHUT OFF••AUTOMATIC SOLUTION SHUT OFF••PANEL FILTER WITH SHAKER••BACK UP WARNING ALARM••REAR BUMBER••POWER STEERING••	BREAK-AWAY SQUEEGEE CLIPS	•	
NO TOOLS BRUSH ADJUSTMENT••DISC BRUSH VERSION••AUTOMATIC BRUSH SHUT OFF••AUTOMATIC SOLUTION SHUT OFF••PANEL FILTER WITH SHAKER••BACK UP WARNING ALARM••REAR BUMBER••POWER STEERING••	OFFSET PIVOTING DECK	•	
DISC BRUSH VERSION•AUTOMATIC BRUSH SHUT OFF•AUTOMATIC SOLUTION SHUT OFF•PANEL FILTER WITH SHAKER•BACK UP WARNING ALARM•REAR BUMBER•POWER STEERING•	HYBRID ENGINE	•	
AUTOMATIC BRUSH SHUT OFF••AUTOMATIC SOLUTION SHUT OFF••PANEL FILTER WITH SHAKER••BACK UP WARNING ALARM••REAR BUMBER••POWER STEERING••	NO TOOLS BRUSH ADJUSTMENT	•	•
AUTOMATIC SOLUTION SHUT OFF•PANEL FILTER WITH SHAKER•BACK UP WARNING ALARM•REAR BUMBER•POWER STEERING•	DISC BRUSH VERSION	•	•
PANEL FILTER WITH SHAKER     •       BACK UP WARNING ALARM     •       REAR BUMBER     •       POWER STEERING     •	AUTOMATIC BRUSH SHUT OFF	•	•
BACK UP WARNING ALARM     •     •       REAR BUMBER     •     •       POWER STEERING     •     •	AUTOMATIC SOLUTION SHUT OFF	•	•
REAR BUMBER • POWER STEERING •	PANEL FILTER WITH SHAKER	•	•
POWER STEERING • •	BACK UP WARNING ALARM	•	•
	REAR BUMBER		•
STAINLESS STEEL CONTAINER •	POWER STEERING	•	•
	STAINLESS STEEL CONTAINER		•



# CS7000

## Green, Hybrid and E-Power Combination Scrubber/Sweepers

- UNIQUE: First Hybrid combination machine. 30% less fuel consumption, fuel costs and emission levels. Long run time on battery variant.
- INNOVATIVE: Retractable offset deck and breakaway squeegee. New generation fitration system, variable filter shaking mechanism. DustGuard™
- EASY TO USE AND TO SERVICE: One Touch<sup>™</sup>, Max Access<sup>™</sup>, No Tools<sup>™</sup>. More efficient service , extreme commonality among platforms.
- GREEN: Hybrid techonolgy and Ecoflex<sup>™</sup>
- NEW AND UNIQUE OPTIONS OFFERING: Heated water 55 °C, High pressure washer 150 bar

GREENER, CLEANER, SMARTER. The Nilfisk CS7000 reinvents an entire class of equipment by reducing total cost of ownership, including operation, labour and maintenance, while effectively increasing fuel economy and runtime efficiency.

# CR1500

## Heavy-duty performance giving you impressive productivity

- Wide scrubbing area (137 cm), a sweeping width of 152 cm, 11 km/h working speed, plus 380 litres capacity solution and recovery tanks provide high productivity
- Huge hopper with 454 litre capacity provides increased operational time, and a dump height of 152 cm for emptying into any container
- Oil and grease is removed in one pass thanks to 272 kg scrubbing pressure
- Power steering for improved ergonomics
- Adjustable scrubbing pressure provides first class cleaning regardless of dirt level or floor condition

When the demand is for a machine capable of really heavy-duty industrial cleaning application, CR1500 supplies the answer.







DESCRIPTION	CS7000 B	CS7000 D HYBRID	CS7000 LPG HYBRID	CR1500 D	CR1500 LPG	CR1500 P
Item no.	56509005	56509004	56509003	56514854	56514852	56514850
Motor power source	Battery	D-hybrid	LPG-hybrid	Diesel	LPG	Petrol
Max speed (km/h)	8.9	8.9	8.9	11	11	11
Productivity theoretical/ actual (m²/h)	11080/7760	11080/7760	11080/7760	15070/10550	15070/10550	15070/10550
Sweeping width (mm)	1540	1540	1540	1520	1520	1520
Scrubbing width (mm)	1245	1245	1245	1370	1370	1370
Min. turn-around aisle width (cm)	259/264	259/264	259/264	305	305	305
Solution/recovery tank (I)	284/284	284/284	284/284	380/380	380/380	380/380
Hopper volume (l)	198	198	198	454	454	454
Fuel tank (l)	35	35	35	35	35	35
Max climbing rate (%)	17.6	17.6	17.6	14	14	14
Length x width x height (cm)	262x122x150	262x122x150	262x122x150	272x150x156	272x150x156	272x150x156
Gross weight (gvw) (kg)	2593	2058	2121	2353	2353	2353



# **OVERVIEW OF ACCESSORIES: SCRUBBER/DRYERS**



**CYLINDRICAL BRUSH** For uneven floors, such as ceramics anti-slip floors (various models are available)



**BRUSH** Used on uneven floors when

debris collection is not needed (various models are available)



PAD HOLDER Used for pads



PADS Various pads are available Black & brown: Heavy-duty Green & blue: Medium-duty Red: Light-duty



**SPLASH GUARD KIT** Prevents the water from splashing on to the brush deck. Enables the squeege to recollect all water



**BEACON KIT** Used on a ride-on scrubber/dryer particularly in industry to warn about the presence of the machine



**KIT, VACUUM MOTOR** Allows squeegee better suction. Particularly useful when 100% recollection of water is needed



**KIT, GRAMMER SEAT** Better comfort to the operator



**ONBOARD FILLING HOSE** Makes it easy to refill the machine anywhere



**BLADES** Various squeegee blade materials are available depending on the application and on the duty; gum, red gum and polyurethane



WAND KIT Allows the operator to clean difficult to reach areas



ON BOARD CHARGER



#### ECOFLEX CHEMICAL KIT

Ecoflex allows full control of the detergent to be used, less risk of damaging the floors due to overdosage, flexibility in the detergent selection (available for traction scrubber dryes and combi machines)

# **OVERVIEW OF ACCESSORIES: COMBINATION MACHINES**



**PANEL FILTER** The panel filter function is to control the dust in the hopper, it is water resistant as standard



**SIDE BROOM** The side broom function is to sweep the dirt and debris away from the kerbs, walls, pallets etc. into the path of the main broom



MAIN BROOM The main broom has an effective cleaning action to pick-up debris (industry)



**SCRUB BRUSH** We provide brushes and pad holders that will give you the best possible cleaning performance



HEATED WATER AND HIGH PRESSURE WASHER OP-TIONS

(CS7000 only) - Improve cleaning industrial application efficiency and flexibility



**OVERHEAD GUARD** Protects the operator, recommended especially in industrial application



**CLEANING OUT KIT** Allows a better cleaning/access to the recovery tank



**TOWER BUMPER KIT** Protects the corners of the machine



CHARGER Can charge both wet and maintenance free batteries



CHARGER PLUGS



**HIGH FREQUENCY CHARGER** Can charge both wet and maintenance free batteries

The charger comes in different sizes depending on the size of battery for which it is intended

# EMPOWER YOUR NILFISK

In order to ensure that your machine provides the best possible service, we recommend that you always use our range of batteries in your equipment. The technology of our machines is supplemented by batteries selected for their quality and durability, reliable operation and minimum maintenance. The capacity of the batteries in our program is measured in A/h (Amperes per hour) and is listed according to the European std. in A/5h.



#### ACID BATTERIES / WET BATTERIES

The WET batteries are lead sulphate batteries, and they are made in a flat plate or tubular metal construction which are soaked in a sulphuric acid solution which produces a chemical reaction between the plates / tubes thus allowing the desired voltage and capacity to be reached. The lifetime of WET / acid batteries is measured in cycles. One cycle is equal to a full discharge / charge sequence, the lifetime of WET / acid batteries varies between 800 – 1500 cycles.

Semi Traction batteries are also available – these are WET / acid batteries manufactured with a different technology and with less cycles – typically 3-500 cycles.

WET / acid batteries release gas during the re-charging phase, which is why they regularly need to be refilled with distilled water. Charging of WET / acid batteries also needs to take place in dedicated ventilated room.

#### **GEL BATTERIES / MAINTENANCE FREE BATTERIES**

The maintenance free batteries are sealed valve regulated batteries with the same dimensions as std. WET batteries, but maintenance free batteries have less capacity per unit. Maintenance free batteries can only be discharged down to 70% compared to a std. WET battery, which can be discharged to 80%. This means that it is vital to be clear on the need when choosing maintenance free batteries. The maintenance free batteries have some advantages compared to a std. WET battery such as:

- No water refill
- Lower power consumption during charging
- No acid spill on the machine or in the charging room
- No gassing during charging no special room needed

Maintenance free batteries are approximately 35-50 % more expensive then standard WET batteries.

#### THE LIFESPAN OF A BATTERY

The lifespan of a battery is measured by charge and discharge sequences – one charge and discharge is one cycle. It is important to stress that the life span of all batteries are shortened if the battery is not allowed to fully recharge after use – i.e. if the battery is put to use before it is fully charged it will be damaged. The no. of cycles is an important quality indicator on all traction batteries – the more cycles – the longer the life span. The average level of cycles for a conventional battery in the market is 6-800 while all Nilfisk machines can be equipped with batteries that considerably exceed the average of useful cycles.

# **FLOOR RENOVATION IN 4 STEPS**

## RENOVATE YOUR FLOORS DURING DAILY CLEANING AND SAVE COST

With the Nilfisk Eco Brilliance pad system you can renovate your floor during daily cleaning. Use 4 pads in 4 steps to achieve a clean and shiny floor. The 4 steps have to be repeated in the same way and correct order to achieve perfect results.

Using the Nilfisk Eco Brilliance pad system to renovate your floor during daily cleaning will save costs and reduce the downtime of the surface. The 4 pad system can also be used to intensively renovate floors but this will increase the downtime of the surface.

Before renovating a floor consider the daily traffic in the area. If daily traffic is high you consider how shiny the floor needs to be, as higher shine floors require extra maintenance.

### **BETTER RESULTS**

The Nilfisk Eco Brilliance pad not only saves time, but is environmentally friendly and gives a better result compared to traditional pads. The method was developed for soft stone or concrete floors, but it also gives an excellent result on other floor types, such as plastic and linoleum and polished surfaces. It is best-suited to shops, foyers and other heavy traffic which require not just cleanliness, but also a shiny, attractive surface.

## THE ENVIRONMENT AND RESULT

The combination of pads and clean water give perfect cleaning results and minimise residues. In heavily soiled areas or production zones, detergent can be added if required. Almost all Nilfisk scrubber dryers can be fitted with the Ecoflex dosing system for non-chemical cleaning, allowing the addition of detergent as required.

- Renovates old and worn floors and restores shine.
- Brings floor restoration to a more economical level.
- Simple system for renovating floors during daily cleaning.
- Buffs floors to the desired shine.

## HOW TO GET CLEAN SHINY FLOORS

To get clean shiny floors the 4 different pads should be used in 4 steps renovating your floors. Starting with the step 1 red pad it needs to pass the same surface between 6 to 10 times depending on the floor condition before moving to the next step. All steps need to be done with water and the water needs to be removed between every step. For renovating large areas a scrubber drier is recommended but if the surface is smaller a single disc together with a wet vac can do the job fast and easy. This is also a fast way to make a demonstration on a small surface to confirm which result can be achieved.

#### **NEED A HIGH GLOSS?**

If a high gloss floor is preferred the step 4 green pad can be used dry with a burnisher or high speed single disc machine with 300-2000 rpm. This will give an easy to clean surface with very high shine. To preserve this level daily maintenance may need to be increased depending on daily traffic.

#### ECO BRILLIANCE PADS RANGE

<b>STEP 1 - COARSE - RED</b> Use the red pad to remove old and worn surfaces, leaving a clean matt finish.		<b>STEP 3 - FINE - YELLOW</b> Use yellow pad for daily cleaning which removes dirt and scratches, leaving a satin surface which is easy to keep clean. The renovation can stop here but continue to use the yellow pad in the daily cleaning to preserve this condition of the floor.	
<b>STEP 2 - MEDIUM - BLUE</b> Use the blue pad to prepare the surface still leaving a clean but less matt finish.	El deve () Herere () Herere ()	STEP 4 - VERY FINE - GREEN Use the green pad for daily cleaning which removes dirt and scratches, leaving a shiny surface. For high gloss the green pad can be used dry on a high speed burnisher or a high speed single disc machine depending on floor type. This high shine can require extra work to be maintained if the daily traffic of the area is high.	tomystar Long H Long H



With Eco Pads we offer you an eco-friendly way to mechanically increase and maintain the gloss of your floors. The Eco Pads are available in 8 variants for the most common floor surfaces such as terrazzo, natural stone, concrete, vinyl and epoxy. Eco Pads are made of 100% recycled synthetic fibre material (polyester), and the primary source of materials is recycled soda and water bottles!

	E-BLACK - STRIPPING PAD         The E-Black Stripping Pad is constructed of polyester fibres in a semi open texture nonwoven fabrication.         Designed for customers who want a more dense nonwoven pad. Use with water based floor stripping solution to remove worn and soiled floor finishes or sealers. For use on standard electric floor machines or automatic scrubbers. Ideal for use on machines speeds up to 350 RPM.         BROWN - STRIPPING PAD
$\bigcirc$	The Brown Stripping Pad is constructed of polyester fibres in a semi open texture nonwoven fabrication and is designed for medium duty stripping. Use with water based floor stripping solution to remove worn and soiled floor finishes or sealers. For use on standard electric floor machines or automatic scrubbers. Ideal for use on machines speeds up to 350 RPM.
0	<b>E-GREEN - SCRUB PAD</b> The E-Green Scrub Pad is constructed of polyester fibres in a semi open texture nonwoven fabrication and is designed for deep scrubbing. Use with a cleaning solution to scrub hard floor surfaces. This pad will aggressively remove dirt and scuff marks from heavily soiled floors. For use on standard electric floor machines or automatic scrubbers. Ideal for use on machines speeds up to 350 RPM.
$\bigcirc$	<b>BLUE - CLEANER PAD</b> The Blue Cleaner Pad is constructed of polyester fibres in a semi open texture nonwoven fabrication and is specially designed for medium wet scrubbing or heavy duty spray cleaning. Use with a neutral floor cleaning solution to remove old soiled floor finish layers. This product is also used to scrub soiled hard surface floors such as concrete when used with appropriate cleaning chemicals. Aggressively removes heavy dirt and scuff marks. Ideal for use on machines speeds up to 350 RPM.
0	<b>RED - BUFFING PAD</b> The Red Buffing Pad is used for light cleaning and buffing. It will remove light scuff marks and dirt while producing a high gloss shine. For use on standard electric floor machines, orbital scrubbers and automatic scrubbers. Ideal for use on machines speeds up to 800 RPM.
	<b>TAN - BUFFING PAD</b> The Tan Buffing is a floor maintenance pad used for light cleaning and buffing. It will remove light scuff marks and dirt while producing a high gloss shine. For use on standard electric floor machines, orbital scrubbers and automatic scrubbers. Ideal for use on machines speeds up to 800 RPM.
	<b>REMOVER - ULTRA HIGH SPEED BURNISHING PAD</b> The Remover floor maintenance UHS burnishing Pad is constructed of polyester fibres in a textured nonwoven fabrication. Used to burnish/polish floor finish to a high gloss, for soft and hard finishes. This pad has a special formulation that allows the pad to effectively remove black marks and restore gloss in one pass. Ideal for use on machines speeds up to 3000 RPM.
	WHITE - SUPER POLISH PAD The White Polish floor maintenance Pad is made of polyester fibres in a dense textured, nonwoven pattern, bonded with a sturdy adhesive. This extra fine pad has been designed for polishing clean, dry floors. Use dry or with a fine water mist to produce a high gloss wet look to newly finished floors. For use with standard electric floor machines, orbital scrubbers and automatic scrubbers. Ideal for use on machines speeds up to 1000 RPM.

#### QUALITY SOLUTIONS FOR OUTDOOR MAINTENANCE

From the idea to a fully developed concept, Nilfisk Outdoor Division develops all products with intensity and commitment - and there is always a new product on the way. We have continually strived to develop purpose-made solutions, created exactly to meet the customers needs and demands.



#### VERSATILE OUTDOOR RANGERS:

City Ranger 3500, City Ranger 2250 and Park Ranger 2150 have been developed in close collaboration with our customers, with the will to create: All year multipurpose machines ready to fulfil all the outdoor needs within suction sweeping, street washing, green care assignments and winter maintenance.

The customers made uncompromising high demands on:

- high manueovrability
- efficiency
- versatility (throughout the year)
- quick shift between attachments
- good view over the attachments
- reliability and rentability concerning investment and operation

The combination of hydraulics and the compact construction has resulted in flexible and powerful machines. One and the same basic unit operates effectively even on the narrowest places with the different attachments throughout the year.

The high level of utilisation - a full 365 days a year in practise - combined with a remarkable reliability makes the Nilfisk Outdoor utility machines particularly cost-effective machines and a good investment, maintaining the outdoor areas at a competitive square metre price.

#### TABLE OF CONTENTS - OUTDOOR PRODUCTS

Park Ranger 2150
City Ranger 2250
City Ranger 3500
Attachments

# **PRODUCT SELECTOR - OUTDOOR RANGERS**

## INGENUITY AND RELIABLE QUALITY SOLUTIONS ARE THE TRADEMARK OF NILFISK OUTDOOR DIVISION

Nilfisk Outdoor makes no compromises in our technologies and product materials. We aim high, and have established a complete set of best practices for all processes in our production - from logistics to assembly and testing - all in order to ensure the highest durability and longest lasting product lifetime.

## SUGGESTED APPLICATIONS AND INDUSTRIES

		Outdoor Rangers	
Outdoor model	Park Ranger 2150	City Ranger 2250	City Ranger 3500
SHOPPING CENTRES AND MALLS	•	٠	•
SIDEWALKS / WALKING AREAS / PRIVATE ROADS	٠	•	•
CITY CENTRES	•	٠	•
UNIVERSITIES	•	٠	•
ZOOS	•	•	•
PUBLIC PARKS	•	•	•
INDUSTRIAL AREAS	•	٠	•
CAR-PARKS / PARKING GARAGES	•	•	•
STADIUMS	•	٠	•
AMUSEMENT PARKS / CASINOS	•	٠	•
RACE TRACKS	•	•	•
AIRPORTS / TRAIN STATIONS	•	٠	•
HOLIDAY CENTRES / CAMPINGS	•	٠	
SCHOOLS	•	•	
HOSPITALS AND RETIREMENT HOMES	•	٠	•
CEMETERIES	•		
LARGE INDUSTRIES	•	٠	
LOGISTICS CENTRES	•	•	

## **KEY FEATURES / BENEFITS**

		<b>Outdoor Rangers</b>	
Outdoor model	Park Ranger 2150	City Ranger 2250	City Ranger 3500
ARTICULATED STEERING	•	•	•
4-WHEEL DRIVE	٠	٠	•
MULTI-PURPOSE VEHICLE	٠	•	•
QUICK-SHIFT OF ATTACHMENTS	٠	•	•
AIR CONDITIONNING		•	٠
CABIN HEATING	٠	•	٠
FULL VEHICLE LIGHTNING	٠	•	٠
STAGE III-A ENGINE	•	•	•
SUCTION SWEEPER FEATURES			
INTEGRATED SUCTION HOSE		•	•
RUST FREE HOPPER	٠	•	•
HIGH TIP	•	•	•
3RD BRUSH	(Optional)	• (Optional)	(Optional)
4TH BRUSH	()	(Optional)	(0,000,000,000,000,000,000,000,000,000,
WANDER HOSE	٠	•	٠
HIGH-PRESSURE CLEANER		• (Optional)	(Optional)
RECIRCULATION WATER SYSTEM		(optond)	•
REAR VIEW CAMERA		•	•
REAR VIEW + SUCTION MOUTH CAMERA			•





#### No assignment is too small when the slim Ranger sweeps by

- Articulated and compact28 HP & 4 wheel drive
- Quick-Shift in less than 4 minutes
- Tailor made attachments
- The Park Ranger 2150 is the basic machine for an all-season range of tailor made Park Ranger attachments. Articulated and just 1 m wide, the Park Ranger utility machine pr

Ranger attachments. Articulated and just 1 m wide, the Park Ranger utility machine provides professional performance in even the tightest spots and is easy to manoeuvre thanks to

its servo steering and a turning radius of just 1.5 m. Four-wheel drive and 28 hp ensure strength and power in all work situations.

### Attachment programme:

Suction Sweeper Unit, 2 or 3 Brushes, Wander Hose, Mulch Mowers, Rotary Mowers, Grass Collector, Lawn Edger, Tipping Shovel, Environmental Rake, Tipper Trailer, New! Leaf Suction Unit, Snow Sweeper, Snow V-blade, Dozer Blade, Snow Blower, Salt and Sand Spreader





	Park Ranger 2150	
Engine power source	Diesel 21kW (28Hp)	
Max speed (km/h)	16	
Productivity rate theoretical/actual w/2 brushes (m <sup>2</sup> /h)	12000/8000	
Working width w/2 side brushes (mm)	1200	
Working width w/3rd side brushes (mm)	1660	
Max climbing rate (%)	40.5	
Water tank capacity (L)	100	
Hopper volume (L)	450	
Height w/cabin (cm)	193.5	
Length x width x height (cm)	222.5x101.5x193.5	
Weight basic machine w/cabin (kg)	610	





# **CITY RANGER 2250**

#### Sweep the city in a user and citizen friendly utility machine

- Articulated flexibility
- 35 HP & 4 wheel drive
- Quick shift in 1 minute
- Tailor made attachments
- Easy and simple handling

The City Ranger 2250 is an utility machine with a complete range of tailor made quality attachments that allows you to work outdoors, all year round. Sweeping in spring and autumn, mowing grass in the summer, removing snow, and spreading salt and sand in the winter. The City Ranger 2250 is market tested, effective and very professional. Designed for versatility, this user-friendly machine is extremely reliable and exceedingly comfortable to operate.

#### Attachment programme:

Suction Sweeper Unit, 2, 3 or 4 Brushes, Wander Hose, High-Pressure Cleaner, Weed Brush, Mulch Mowers, Rotary Mowers, Grass Collector, Lawn Edger, Flail Mower/ Verticutter, Hedge Trimmer, Tipping Shovel, Snow Sweeper, Snow V-blade, Dozer Blade, Snow Blower, Salt and Sand Spreader







	City Ranger 2250	
Engine power source	Diesel 26.5kW (35Hp)	
Max speed (km/h)	20	
Productivity rate theoretical/actual w/2 brushes (m <sup>2</sup> /h)	12000/8000	
Working width w/2 side brushes (mm)	1200	
Working width w/3rd side brushes (mm)	1650	
Working width w/4 side brushes (mm)	2100	
Max climbing rate (%)	36.5	
Water tank capacity (L)	100	
Hopper volume (L)	500	
Height w/cabin (cm)	196	
Length x width x height (cm)	240x107x196	
Weight basic machine w/cabin (kg)	970	







# **CITY RANGER 3500**

Combines the power of a special-purpose machine with the flexibility of a multi-purpose machine

- Articulated flexibility
- 51 HP & 4 wheel drive
- Permitted total weight 3500 kg
- Transport speed 38 km/h
- Quick-Shift in 10 Minute the fastest in this machine class!

The City Ranger 3500 is the perfect sweeper. With large 1.4 m<sup>3</sup> tank capacity combined with a sweeping width from 1.3-3.1 m the Ranger is ideal for use as a suction sweeper to meet municipal requirements – and also as a multi-purpose machine for all kinds of large-scale jobs. High-tip emptying up to 1.6 m. Wander hose to remove sediment in catch pits etc. City Ranger 3500 is a high-performance machine. It is articulated and highly manoeuvrable, easy to operate and reliable in operation, and the cabin is very comfortable.

### Attachment programme:

Suction Sweeper, 2 or 3 Brushes, Wander Hose, High-Pressure Cleaner, Weed Brush, Grass Collector, Street Scrubber Drier, Street Flusher, Water Tank, Snow Sweepers, Snow Plough, Snow V-Blade, Roller Spreader, Salt and Sand Spreader, New! Brine Sprayer







	City Ranger 3500	
Engine power source	Diesel 38 kW (51Hp)	
Max speed (km/h)	38	
Productivity rate theoretical/actual w/2 brushes (m <sup>2</sup> /h)	36000/24000	
Working width w/2 side brushes (mm)	1300-2400	
Working width w/3rd side brushes (mm)	3100	
Max climbing rate (%)	18.5	
Water tank capacity (L)	210	
Hopper volume (L)	1400	
Height w/cabin (cm)	190	
Length x width x height (cm)	408.1x113x190	
Weight basic machine w/cabin (kg)	1800	



# ATTACHMENTS: OUTDOOR RANGERS



SUCTION SWEEPER UNIT



WEED BRUSH



MULCH MOWER 1000 / ROTARY MOWER 1000



MULCH MOWER 1200 / ROTARY MOWER 1200







SALT AND SAND SPREADER



STREET SCRUBBER DRIER





ALL PURPOSE TIPPER TRAILER

# ATTACHMENTS: OUTDOOR RANGERS







#### **GET A RELIABLE MULTI-TASKER**

The Nilfisk sweeper will help you picking up debris whilst retaining the dust. The mechanical system is designed to sweep up drebis (large waste, light materials or heavy dust) and control the air quality of returned to the environment. For this purpose we are using Nilfisk's reliable vacuuming and filtration systems.



#### TOOL-FREE ADJUSTMENTS AND MAINTENANCE FOR INCREASED PRODUCTIVITY

An exclusive Nilfisk "tool-free" system making it easier to maintain, the main broom, the side broom and the filter. It allows you to adjust the brushes as it wears out, meaning that the sweeping performance will be maintained throughout its lifespan.

#### CLEANER ENVIRONMENT WITH DUSTGUARD<sup>™</sup>

The exclusive DustGuard™ feature with misting nozzles that spray a fine fog of moisture to the front and side brooms, effectively controls airborne dust for a cleaner environment.

#### QUALITY FILTERS AND FILTER SHAKER

The Nilfisk dust control sweeping system has been designed for optimal performance: a large vacuum turbine, a filter with a large surface area will retain the dust and the filter shaker ensures that the filter is always clean. The design of the filter shaking system is as important as its size of the filter.

#### A BROOM FOR EACH APPLICATION

A complete range of Nilfisk accessories such as main or side broom in PPL, natural fibres, steel and nylon mix. Washable or antistatic panel filters. Optional accessory kits: flashing lights, headlights, non-marking wheels, reverse warning, bumpers or cabins.

#### **TABLE OF CONTENTS - SWEEPERS**

SW 750
SW900
SR 1000S
SR 1101
SW4000

SR 1450
SR 1601
SW8000
SR 2000
Accessories

Please see more information about sweepers on www.nilfisk.co.uk / nilfisk.ie

## RELIABLE AND ROBUST MULTITASK CLEANING

Nilfisk offers you a fast, reliable and effective sweeper. We offer you two different systems – Direct and over throw, different sizes for both in- and outdoor use and models available for cleaning large carpet areas. Find the sweeper that meets your needs in the following quick view product selector.

## SUGGESTED APPLICATIONS AND INDUSTRIES

<u> </u>	W	Walk-behind		Ride-on						
Sweeper model	SM 800	SW 750	SW900	SR 10005	SR 1101	SW4000	SR 1450	SR1601	SW8000	SR2000
							Ç,			
CONTRACT CLEANING (OFFICES, BANKS ETC.)	•	•	•	•	•					
HOTELS, RESTAURANTS & CATERING	٠	٠	•							
PUBLIC BUILDINGS (SCHOOLS, HOSPITALS ETC.)	•	•	•	٠	•	•				
RETAIL	•	•								
CARPET CLEANING		•	•	•	•					
BUILDING & CONSTRUCTION		•	•	•	•	•	•	•	•	•
MANUFACTURING	•	•	•	•	•	•	•	•	•	•
SMALL AREA CLEANING (LIGHT - MEDIUM DUTY)	•	•	•	٠						
LARGE AREA CLEANING (MEDIUM - HEAVY DUTY)					٠	٠	٠	•	٠	•
HARD TO REACH AREAS	•	•	•	•						
INDOOR CLEANING		•	•	•	•	•	•	٠	٠	•
OUTDOOR CLEANING	•	•	•	•	•	•	•	•	•	•

#### **KEY FEATURES / BENEFITS**

Sweeper model	Walk-behind			Ride-on						
	SM 800	SW 750	SW900	SR 1000S	SR 1101	SW4000	SR 1450	SR1601	SW8000	SR2000
ADJUSTABLE HANDLE	•	•	•							
FOLDING TRANSPORT HANDLE	•	•	•							
ADJUSTABLE STEERING AND SEAT				٠	٠			٠	٠	•
POWER STEERING								•	•	•
NO TOOL BROOM ADJUST- MENT	•	•	٠	•	•	•				
ELECTRIC FILTER SHAKER			•	•	•	•				
MANUAL FILTER SHAKER		•								
HOUR METER			•	•	•	•	•	•	•	•
RIGHT SIDE BROOM (STANDARD)	•	•	٠	•	•	•	٠	٠	•	•
LEFT SIDE BROOM (STANDARD)	•			•						
ON-BOARD CHARGER		•	•							
FLAP LIFTING DEVICE				•	•	•				
WET SWEEP BY-PASS			•	•	•	•				
DIRECT THROW SWEEPING		•	•				•	•	•	•
BACK-UP WARNING ALARM				•	•	•				
HORN				•	•	•				
HEADLIGHTS (OPTIONAL)				•	•	•			•	
PROTECTION ROLLER BUMPERS						•				
VARIABLE HIGH DUMP SYSTEM						•	•	•	•	•
BATTERY LEVEL INDICATOR		•	•	•	•	•	•	٠		





## SM800

## Efficient manually-operated sweeper that saves you time and cost

- Over throw system with two brooms gives excellent sweeping performance when collecting large debris
- Large ergonomic handle with a soft grip makes the sweeper easy to manoeuvre
- Dual caster wheels in the front are positioned behind the side brooms and are therefore always in a clean swept area
- Large non marking wheels makes it easy to push and extremely manoeuvrable
- Rugged corrosion proof frame
- Large 34 litre hopper Quick and fume free operation
- Mechanically simple, it's virtually service free

The SM 800 is a walk-behind sweeper to beat all sweepers. It's ideal for limited space or congested areas. The SM 800 picks up paper, leaves - even small screws, nails, bolts, cans, crown corks and cigarettes, etc off outdoor spaces as well as indoor floors

## SW 750

### Quiet and easy cleaning helps you achieve maximum productivity

- Silent running. At just 59 dbA, the SW 750 can be used in even the most noise sensitive areas
- Onboard battery (46Ah) and battery charger are supplied as standard. The battery provides up to 2 hours run time on hard floors, allowing sweeping of approximately 6,000 sq.mtrs. Optional 77 Ah battery increases running time to 3.5 hours
- The main and side brushes are adjustable to ensure perfect pressure on the floor at all times and in all conditions
- Thanks to the polyester filter the SW 750 can be used in both wet and dry applications

This battery powered, truly versatile sweeper can go anywhere and be used for cleaning everything from retail areas to gas stations. What's more, it comes with an onboard charger as standard to save time. It cleans so silently that it can be used even in the most noise sensitive areas.



DESCRIPTION	SM 800	SW750	
Item no.	9084801010	908 4707 010	
Motor power source	Manual	Battery 12V	
Max speed (km/h)	-	4	
Productivity 1 side broom theoretical/actual (m <sup>2</sup> /h)	-	2880/1730	
Productivity 2 side brooms theoretical/actual (m <sup>2</sup> /h)	3360/1680	-	
Working width w/right side broom (mm)	-	720	
Working width w/2 side brooms (mm)	840	-	
Sound pressure level (dB(A))	-	59	
Hopper volume (l)	34	60	
Max climbing rate (%)	-	20	
Length x width x height (cm)	130x84x103	99x80x110	
Operating weight (kg)	16	68	

# SWEEPERS





# SW900

## New features to offer higher cleaning performance and productivity

- All controls can be operated from operator position.
- More comfortable to manoeuvre with new ergonomic handlebar.
- Easier to adjust speed: New traction lever integrated in handlebar.
- 60 litre hopper which is easy to roll off from the sweeper
- New side broom control on handlebar.
- Automatic on/off when side broom is lowered/raised.
- Quicker and more effective cleaning of filter:
- New electric shaker system.

SW900 walk-behind sweeper for both indoor and outdoor use offers dust free removal of dry debris. It will increase everyday operator productivity with valuable new benefits: Total control from operator position, improved ergonomics with hopper on wheels, and higher cleaning performance.

# SR 1000S

## You get the job done quickly, discreetly and efficiently

- Sweeper theoretical productivity rate of 5.000 m2 per hour
- It turns in less than 2 m
- 3 m2 of panel filter, 50 l of hopper capacity with a climbing ability up to 16%, and other top performance features
- SR 1000S can also clean carpet areas, using the optional carpet kit
- Machine comes without batteries or battery charger.

The Nilfisk SR 1000S sweepers work fast and are compact and manoeuvrable. Suitable for indoor or outdoor work they are durable to withstand tough working conditions. Recommended for loading bays, station platforms or warehouses with narrow aisles.





DESCRIPTION	SW900 B	SW900 P	SR1000S B W/LEFT SIDE BROOM	SR1000S P W/LEFT SIDE BROOM
Item no.	41600680	9084111010	908 4201 010	908 4205 010
Motor power source	Battery	Petrol	Battery 24V	Petrol, 2.2kW/2.9Hp
Max speed (km/h)	4.5	4.5	5.5	5.5
Productivity 1 side broom theoretical/actual (m <sup>2</sup> /h)	3715/2230	3715/2230	-	-
Productivity 2 side brooms theoretical/actual (m²/h)	4725/2835	4725/2835	5500/3850	5500/3850
Working width w/right side broom (mm)	825	825	-	-
Working width w/2 side brooms (mm)	1050	1050	1000	1000
Sound pressure level (dB(A))	70	78	71,6	77
Hopper volume (l)	60	60	50	50
Max climbing rate (%)	20	20	20	20
Length x width x height (cm)	139x87x110	139x87x110	126X79X116	126X79X116
Operating weight (kg)	143	88.5	224	202.5



# 🔲 SR 1101

## Ensures you economical and productive cleaning

- Sweeper theoretical productivity from 5.400 to 6.600 m2 per hour
- Strong polyethylene construction + steel frame; with robust solutions to avoid sources of malfunction and minimize service
- 4.3 m2 of filter for an optimal dust control. A large flap and 70 lt hopper easily collects large debris
- Climbing rate up to 20%
- Battery version offers up to 6 hours of run time

The vast majority of ride-on professional sweeping jobs demand a machine that is compact, manoeuvrable and reliable. The SR 1101 sweeper represents simplicity and robustness in its most sophisticated form. Recommended for factory warehouses, car parks and outside areas such as parks and gardens



# 💂 SW4000

## One Touch sweeping minimising your operational costs

- One Touch Sweeping makes it easy to operate the SW4000 as all functions main broom, side brooms, vacuum fan and the optional
- DustGuard are activated and terminated simultaneously
- SW4000 is also gentle to the environment with minimised energy consumption, recyclable materials, dust control and a low noise level
- The retractable, spring loaded side brooms, spring away on impact, which means that they do not break or damage any obstacles they touch
- The optional DustGuard<sup>™</sup> misting system adds to the dust free sweeping improving the environment and working conditions for the operator

SW4000 is a ride-on sweeper with hydraulic high dump designed for maximum performance, reliability, minimising downtime and operational costs. It is the obvious choice for industry and manufacturing, warehouses, distribution centres, school yards, shopping malls, car parks, sport centres etc.







DESCRIPTION	SR1101 B	SR1101 P	SW4000 B	SW4000 LPG	SW4000 P
Item no.	9084310010	9084312010	9084400010	9084402010	9084401010
Motor power source	Battery 24V	Petrol 2.9kW/3.9Hp	Battery 24V	LPG Honda 4.1 kW	Petrol Honda 4.1 kW
Max speed (km/h)	5	5	7	7	7
Productivity 1 side broom theoretical/actual (m <sup>2</sup> /h)	4900/3430	4900/3430	6825/4780	6825/4780	6825/4780
Productivity 2 side brooms theoretical/actual (m <sup>2</sup> /h)	6300/4410	6300/4410	8750/6125	8750/6125	8750/6125
Working width w/right side broom (mm)	980	980	975	975	975
Working width w/2 side brooms (mm)	1260	1260	1250	1250	1250
Sound pressure level (dB(A))	63.8	78.3	65	75	75
Hopper volume (l)	70	70	75	75	75
Max climbing rate (%)	20	20	20	20	20
Length x width x height (cm)	148x93x122	148x93x122	164x103.5x133	164x103.5x133	164x103.5x133
Operating weight (kg)	465	392	824	622	594

# SWEEPERS





# SR 1450

## Compact design giving you easy manoeuvrability

- Sweeper theoretical productivity rate from 9.000 to 13.500 m2 per hour
- Designed to be used both indoors and outdoors
- Ideal for limited spaces and handy in tight areas
- The hydrostatic drive is controlled by a single pedal
- No tools are necessary to replace the broom
- Machines come with right side brush and PPL brushes.

The SR 1450 is a small and compact, fully hydraulically driven sweeper. These robust sweepers are ideal for work in congested and tight-space areas. The dust-free sweeping system is ideal for indoor and outdoor uses such as warehouses, shopping centres and car parks.

# SR 1601

## Technically advanced sweeper that reduces your cleaning costs

- Excellent sweeper manoeuvrability thanks to the power steering (STD)
- Nilfisk DustGuard<sup>™</sup> system completely controls airborne dust to reduce cleaning time
- Free floating main broom and fine tuning knob adjustment increases productivity and performance
- MaxAccess<sup>™</sup> system provides fast and easy access to facilitate servicing
- The strong yet lightweight rotomoulded polyethylene covers and bumpers over a steel chassis provide automobile industry quality protection
- NoTools<sup>™</sup> system speeds main broom and side broom changing cutting down on service time

Nilfisk SR1601 range of sweepers are claimed to be the most technically advanced sweepers in their category, with innovations that increase cleaning productivity whilst simplifying operating and servicing requirements. Designed for industrial applications such as heavily soiled factories and constru





DESCRIPTION	SR 1450 B	SR 1450 D	SR 1601 D3 / MAXI	SR 1601 LPG / MAXI	SR 1601 B / MAXI	SR 1601 D3 HD
Item no.	13300041	13300042	13300101 13300148	13300105 / 13300161	13300103 / 13300149	13300175
Motor power source	Battery,36V	Diesel 2 Cyl. 13,4HP	Diesel, 3cyl. 18.5kW/24.8HP	LPG, 3cyl. 23.1kW/31HP	Battery 48V	Diesel, 3cyl. 18.5kW/24.8HP
Max speed (km/h)	8	13	12	12	8	12
Productivity 1 side broom theoretical/actual (m <sup>2</sup> /h)	9200/6440	14950/10465	15000/10500	15000/10500	10000/7000	15000/10500
Productivity 2 side brooms theoretical/actual (m²/h)	11600/8120	1850/1395	19200/13440	19200/13440	12800/8960	19200/13440
Working width w/right side broom (mm)	1150	1150	1250	1250	1250	1250
Working width w/2 side brooms (mm)	1450	1450	1600	1600	1600	1600
Sound pressure level (dB(A))	76.1	80	88	87	69.5	88
Hopper volume (I)	115	115	315	315	315	315
Max climbing rate (%)	12	16	25	25	20	25
Length x width x height (cm)	188X117X147	188X117X147	222x132x146	222x132x146	222x132x146	222x132x146
Operating weight (kg)	720	1024	1050/1070	1052/1072	1295/1315	1268



# SW8000

### Now you can sweep up to a two metre path in one go

- The unique DustGuard<sup>™</sup> feature with misting nozzles sprays a fine fog of moisture to the front and side brooms.
- The main broom 1.3 metre sweeping path is the widest in the industry, providing better performance and faster cleaning.
- The strong polyethylene covers offer a high driving protection and even absorbing bumps.
- The huge and comfortable operator compartment combined with a clear view of the working zone ensures greater safety during daily operation.

The Nilfisk SW8000 puts you in the driver's seat of the most advanced and innovative industrial class ride-on sweepers. Withits extraordinary 2 metre wide sweeping path, the SW8000 lets you sweep and clean large areas, such as car parks, warehouses and factory floors.

# SR 2000

### Ensures you fast and efficient cleaning in heavy-duty applications

- Can carry up to 818 kg of debris, and dump to a height of 152 cm
- Two water resistant panel filters provide an exceptionally large filtering area with dust control to 1 micron in size
- Power steering and adjustable suspension sweeper
- High temperature warning light indicates that hot debris has been swept into the hopper
- Possibility to roll hopper out to move debris forward, reduced need for dumping = increased productivity
- Adjustable seat as standard

When the debris is really heavy on the ground, a serious approach is needed. The Nilfisk SR 2000 sweeper, with its large capacity, robust design, and technically advanced features provides fast and efficient cleaning in these heavy-duty applications.





DESCRIPTION	SW8000 D	SW8000 LPG	SR 2000 DIESEL
Item no.	56107513	56107512	56516753
Motor power source	Diesel	LPG	Diesel 4cyl. 2500, 47.3 hp
Max speed (km/h)	15	15	13
Productivity 1 side broom theoretical/actual (m²/h)	23925/16750	23925/16750	21710/15200
Productivity 2 side brooms theoretical/actual (m <sup>2</sup> /h)	29000/20300	29000/20300	
Working width w/right side broom (mm)	1650	1650	1670
Working width w/2 side brooms (mm)	2000	2000	
Sound pressure level (dB(A))	82,8	80,6	92.3
Hopper volume (l)	400	400	765
Max climbing rate (%)	20	20	21
Length x width x height (cm)	241x163x150	241x163x150	246x179x151
Operating weight (kg)	1435	1427	1724



## OVERVIEW OF ACCESSORIES: SWEEPERS COMMERCIAL



**MAIN BROOM NATURAL** For applications with fine dust, sensitive floors and carpet sweeping



MAIN BROOM STEEL+PPL Popular for use to sweep both indoors and outdoors



**HEADLIGHT** Can be fitted to the front of the sweeper to improve visibility



FLASHING BEACON Draws attention to the machine in its working environment



**SIDE BROOM PROTECTION** Protect the side brooms of the machine



**ON-BOARD CHARGER** For both Wet and Gel Batteries



**NON MARKING SKIRTS** Skirts for sweeping on highly sensitive floors



#### CARPET KIT

Non marking skirts, natural fibre main and side brooms, pre-filter. To be used in carpet sweeping applications



**BRUSH, LEFT SIDE KIT** Sweeps the dirt and debris into the path of the main broom. Enlarges the total sweeping path and consequently the productivity of the sweeper



#### FILTERS

Paper filter: Works well in dry, high dust conditions Polyester: Excellent in moist applications, can be washed, dried and re-used



**OVERHEAD GUARD** For additional operator safety, especially in warehouses and Industry

## **OVERVIEW OF ACCESSORIES: SWEEPERS INDUSTRIAL**



MAIN BROOM NATURAL

Excellent material for dust control and sweeping fine debris, but has a relatively shorter wear life than other materials.



MAIN BROOM PPL + STEEL Popular for use to sweep both indoors and outdoors



MAIN BROOM PPL Superior pickup of sand, gravel and litter. Less aggressive on the floor compared to the PPL+STEEL



SOLID, SUPER ELASTIC TIRES Can not puncture, mostly used in industry with metal chips or nails



SUSPENSION SEAT Comfortable seat with adjustable suspension based on operator's weight



FRONT CORNER GUARDS Protect the front of the machine



LITTER VAC Suitable for cleaning hard to reach spots like dock plates, under steps or shelving etc.



DUSTGUARD™ KIT To control air borne dust on the side broom/s



WORKING LIGHT FRONT The front and rear lights provide light on focused areas where the headlights do not reach



WORKING LIGHT REAR



**OVERHEAD GUARD** For additional operator safety, especially in warehouses and industry



RAISED AIR INTAKE Elevates engine air intake level . Used in very dusty applications

#### **CREATE WELL-BEING AND COMFORT**

For cleaning carpets and hard floor surfaces, we have a carpet extractor range of machines and single discs that will show your floors off to their best advantage. Clean carpets or shiny floors increase feelings of well-being and comfort, whether it is your staff or people visiting hotels, schools, hospitals, homes, boutiques or shops.



## SAVE WATER AND CHEMICALS WITH NILFISK CARPET EXTRACTOR BRUSHING SYSTEM

The carpet extractor machines clean the carpet quickly and efficiently. With the injection-extraction system, the injector sprays water and detergent on the carpet, while the cylinder brush washes and the vacuum attachment picks up the dirty water, leaving the carpet completely clean. Nilfisk carpet extractors are of high quality design and our first class engineering saves both water and chemicals.

#### PROLONG THE LIFE OF YOUR FLOORS

If you require a finish that adds shine to a marble, terrazzo or vinyl floor, then rotating appliances are the ideal choice. The crystallising process consists of spreading a crystallising liquid evenly over the floor to protect it and block the pores and joints between the paving stones. After the floor has been crystallised at low speed, it is polished with a high-speed rotating head. The application of this protective coating means great savings, as it facilitates maintenance and prolongs the life of the floor.

#### CLEANING OF CARPETS WITH DRY FOAM

The rotating appliances also offer the option of cleaning carpeted floors with "dry foam" method. The foam is produced by a 230V/50Hz blower mounted on the top of the water tank of the single disc machine and spreads directly in the centre of the nylon brush through a nozzle mounted at the bottom of the base of the machine.

This method ensures no risk of carpet peeling after cleaning, prevents its discoloration and allows a quicker drying process after the task has been performed.

TABLE OF CONTENTS - SINGLE DISC, BURN	ISHER & CARPET CLEANERS
PS 333A	
510B	
FM400 L	
FM400 H	
FM400 D	
BU500	

BU800	
UHR 70-1700	
Accessories	
AX 14	
AX 410	
Accessories	

Please see more information about singe disc, burnisher and carpet cleaners on www.nilfisk.co.uk / nilfisk.ie

#### **CLEAN FLOORS – GOOD IMAGE**

Clean floors provide an excellent first impression for customers, clients, students or stakeholders entering your buildings. Nilfisk-Advance offers you reliable single discs and burnishers for cleaning and maintaining the appearance of your floors. Find the machine that meets your needs in the following product selector.

#### SUGGESTED APPLICATIONS AND INDUSTRIES

		Si	ingle dis	cs			Burnishers		
Single discs & Burnishers model	PS 333A	FM400 L	FM400 H	FM400 D	510B	BU500	BU800	UHR 70-1700	
	T				T.				
CONTRACT CLEANING (OFFICES, BANKS ETC.)	•	٠	٠	•	•	•	٠	٠	
HOTELS, RESTAURANTS & CATERING	٠	٠	٠	•		٠			
PUBLIC BUILDINGS (SCHOOLS, HOSPITALS ETC.)	•	٠	•	٠		•	•	٠	
RETAIL	•	•	•	•		٠	•		
AUTOMOTIVE & TRANSPORTA- TION	•	٠	٠	٠		•	•	٠	
BUILDING & CONSTRUCTION					•	•	•	•	
MANUFACTURING		•	•	•		•	•	•	
SMALL AREA CLEANING (LIGHT - MEDIUM DUTY)	•	•	•	•		٠			
LARGE AREA CLEANING (MEDIUM - HEAVY DUTY)		•	•	•	•		•	٠	
HARD TO REACH AREAS	•	•	•	•	•				

#### **KEY FEATURES / BENEFITS**

Single discs & Burnishers model		Si	ngle dis	cs			Burnishers	
	PS 333A	FM400 L	FM400 H	FM400 D	510B	BU500	BU800	UHR 70-1700
LOW SPEED	•	•			•			
HIGH SPEED			•					
DUAL SPEED				•				
BURNISHER						•	٠	•
BATTERY WALK-BEHIND							٠	
BATTERY RIDE-ON								•
DUST COLLECTION			•	•			٠	•
BONNET MOPPING	•	•						
CARPET SHAMPOOING	•	•			•			
POLISHING			•	•		•	٠	•
SCRUBBING	•	•	•	•	•			
SPRAY CLEANING	•	•	•	•	•			
STRIPPING		•			•			
GRINDING		•	•	•	•			
VITRIFICATION		•		•	•			
FLOATING DECK							•	
PRESSURE REGULATION								•

## SINGLE DISCS





### PS 333A

#### Your ideal choice for light scrubbing and polishing

- Easy and safe to use, features built in safety grip
- Individually adjustable handle bar
- Easy to transport between cleaning locations
- Easy to clean under low furniture
- Machine is sold without any accessories
- Tank, brushes, pads and pad holders should be ordered separately

The most compact single disc machine on the market, ideal for floor maintenance, light scrubbing and polishing.



#### Perfect for heavy scrubbing giving you exceptional results

- Heavy Duty single disc machines
- Aggressive deep cleaning due to more torque
- Gearbox drive for tough cleaning jobs
- Motor overload protection switch
- Machine is sold without any accessories
- Tank, brushes, pad holders and pads should be ordered separately

The Nilfisk 510 B is a robust heavy-duty single disc machine for industrial cleaning. High cleaning power due to extra torque ensures exceptional results in both wet and dry cleaning.



DESCRIPTION	PS 333A	510 B	
ltem no.	12324501A	L08910154	
Rated power (W)	500	1500	
Sound pressure level at 1.5 m (dB(A) ISO 3744)	54	64	
Brush/pad diameter (mm)	330	510	
Brush/pad pressure (g/cm <sup>2</sup> )	37	51	
Brush/pad speed (RPM)	188	145	
Brush torque (nm)	25	98	
Cable length (m)	10	12	
Height motorhousing (mm)	220	315	
Height w/handle vertical (mm)	1120	1210	
Length x width x height (cm)	40x33x112	61x61x121	
Weight (kg)	22	67	

## SINGLE DISCS





### FM400 L

#### Low speed for standard cleaning applications

- Price competitive: Our NEW range are extremely competitively priced compared to all major competitors
- Nilfisk design: Our own Nilfisk brand enables cost savings and complexity reduction
- Common accessories: Less complicated and easy to operate
- Improved features: cable hook, big wheels, easy cable replacement, ergonomic handle and improved safety
- A complete range of optional accessories to suit specific tasks

FM400 L machines have a 43 cm brush/pad diameter and are designed for medium-duty usage, comfortable and fatigue free operation, producing effective results. Scrubbing and spray cleaning and stripping of hard floors, for example, are handled efficiently and quickly.

### FM400 H

#### High speed machine for polishing applications

- Price competitive: Our NEW range are extremely competitively priced compared to all major competitors
- Nilfisk design: Our own Nilfisk brand enables cost savings and complexity reduction.
- Common accessories: Less complicated and easy to operate
- Improved features: cable hook, big wheels, easy cable replacement, ergonomic handle and improved safety
- A complete range of optional accessories to suit specific tasks

Ideal for high-speed polishing, scrubbing and spray cleaning of hard floors. The balance is excellent and the solid aluminium construction provides durability and extended life.



DESCRIPTION	FM400 L	FM400 H
ltem no.	56380057	56380060
Rated power (W)	1100	1500
Sound pressure level at 1.5 m (dB(A) ISO 3744)	59	61
Brush/pad diameter (mm)	430	430
Brush/pad speed (RPM)	180	410
Brush torque (nm)	63	36
Cable length (m)	15	15
Height motorhousing (mm)	323	323
Height w/handle vertical (mm)	1236	1236
Length x width x height (cm)	57.2 x 44.5 x 123.6	57.2 x 44.5 x 123.6
Weight (kg)	37	40

## SINGLE DISCS / BURNISHER





### FM400 D

#### Cost-effective maintenance of virtually all floors

- Price competitive: Nilfisk made machines result in extremely competitive prices compared to all major competitors
- Correct performance: Same power, low noise level and balance performance
- Common design: The recognized Nilfisk image signals cost savings and easy handling
- Common accessories: Less complicated and easy to operate
- Improved features: cable hook, plug holder, big wheels, easy cable replacement, ergonomic handle and improved safety
- A complete range of optional accessories to suit specific tasks

FM400 D offers the choice of either 185 or 370 rpm for easy, efficient and cost-effective maintenance of virtually all floors. Built for standard and medium-duty use, this unit handles scrubbing as well as high-speed spray cleaning or polishing.

### BU500

#### Ease of use and reliability at a competitive price

- Price competitive: extremely competitive on pricing against major competitors
- Nilfisk Brand: Enables cost savings and complexity reduction
- Improved features: cable hook, big wheels, safety, easy cable replacement, ergonomic handle

The BU500 burnisher is a 1500rpm belt driven machine. Improved ergonomic features enables ease of use and transportation, such as the ergonomic handle, trip fuse, built-in padholder, 15m cable and robust construction.



DESCRIPTION	FM400 D	BU500
ltem no.	56380062	56380064
Protection class / ip protection	IPX4	IPX0
Rated power (W)	1100/1500	1100
Sound pressure level at 1.5 m (dB(A) ISO 3744)	61	<70
Brush/pad diameter (mm)	430	510
Brush/pad pressure (g/cm <sup>2</sup> )		10
Brush/pad speed (RPM)	185/370	1500
Brush torque (nm)	58/40	12
Cable length (m)	15	15
Height motorhousing (mm)	323	n.a.
Height w/handle vertical (mm)	1236	1261
Length x width x height (cm)	57.2 x 44.5 x 123.6	82.4 x 56.6 x 126.1
Weight (kg)	40	41





### BU800

#### For medium/large hard floors, nothing compares to this outstanding burnisher

- Simple controls and low profile design make operating the unit easier and safer.
- Self-regulating pad pressure eliminates the need for adjustments and reduces operator errors.
- The burnishing deck automatically lifts when the motor is turned off for better floor protection.
- On board battery charger saves downtime and adds convenience.
- Excellent active dust control with HEPA filtration optional for dust sensitive areas

BU800 represents the most technically advanced means of restoring and maintaining a high gloss shine on floors. The many features include easier-than-ever operation, added safety considerations, passive and (optional) active dust control.

### UHR 70-1700

#### **Exceptional productivity**

- 1700 rpm pad speed utilizes three different pressure settings for a consistent finish every time
- Easy one button operation
- Adjustable pad pressure settings for optimal result
- Compact design for maximum manoeuvrability
- Centre placed pad system for easy and safe operation
- Machine is supplied complete with pad holder, pads should be ordered separately

This battery powered ride on burnisher provides quiet and productive coverage of large hard floor areas, such as airport terminals, shopping centres and hospitals. The extended battery run time allows an exceptional coverage 12,500 sq.m on a single battery charge.



DESCRIPTION	BU800	UHR 70-1700	
ltem no.	56383526	56422001	
Protection class / ip protection	IPX4	I/IP30	
Rated power (W)	1500	2650-3200	
Sound pressure level at 1.5 m (dB(A) ISO 3744)	68	69	
Brush/pad diameter (mm)	508	690	
Brush/pad pressure (g/cm <sup>2</sup> )	Automatic	3 settings	
Brush/pad speed (RPM)	1500	1700	
Brush torque (nm)	-	AUTOMATIC	
Cable length (m)	-	-	
Height motorhousing (mm)	-	-	
Height w/handle vertical (mm)	-	-	
Length x width x height (cm)	127x58x105	166x91x137	
Weight (kg)	79	220	

## OVERVIEW OF ACCESSORIES: SINGLE DISCS AND BURNISHERS



PAD HOLDERS Low speed High speed Flexi



**5 BRUSHES SATELLITE SYSTEM** Available with different bristles diameter and material (for 510 B/B3 only)



**NATURAL FIBRE** To be used on carpet



HARD FLOOR BRUSH For medium/heavy scrubbing



HEAVY DUTY BRUSH For deep cleaning, difficult removal and sripping



HARD PADS Black: stripping Brown: stripping Blue: stripping/scrubbing



MEDIUM PADS Green: scrubbing Red: soft scrubbing/ spray cleaning.



SOFT PADS Orange Green: polishing high speed Beige: polishing low speed White: spray cleaning/polishing



**FOAM GENERATOR** For carpet dry foam method



**DUST SKIRT** To be applied together with vac unit (dry applications)



**SPRAY BOTTLE KIT** For spray cleaning applications



**SOLUTION TANK** For scrubbing applications



**VACUUM KIT** To be used in all applications where dust should be collected and/or controlled



ECO BRILLIANCE PADS

#### MAINTAIN A SPOTLESS CLEANING RECORD

The compact carpet extractors are handy and easy to use – and they help you keep your carpets, hard floors, armchairs, seats or walls clean and spotless. Find the carpet extractor that meets your needs in the following product selector.

	Portable	Walk-behind
Carpet cleaner model	AX 14	AX 410
	i,	
CONTRACT CLEANING (OFFICES, BANKS ETC.)	٠	•
HOTELS, RESTAURANTS & CATERING	•	•
PUBLIC BUILDINGS (SCHOOLS, HOSPI- TALS ETC.)	٠	•
RETAIL	•	•
AUTOMOTIVE, RENTAL SHOPS & TRANSPORTATION	٠	
SHOPPING MALLS, AIRPORTS & EXHIBITION CENTRES		•
SMALL AREA & SPOT CLEANING (LIGHT - MEDIUM DUTY)	•	
LARGE AREA CLEANING (MEDIUM - HEAVY DUTY)		•
OPEN SPACED CLEANING (HEAVY DUTY)		•
HARD TO REACH AREAS	•	•

#### SUGGESTED APPLICATIONS AND INDUSTRIES

**KEY FEATURES / BENEFITS** 

	Portable	Walk-behind
Carpet cleaner model	AX 14	AX 410
COLD WATER	•	•
CARPET FLOOR TOOL - STANDARD OR DPTIONAL	٠	٠
JPHOLSTERY & STAIR TOOL - STANDARD DR OPTIONAL	•	•
NALL COVERING TOOL - STANDARD OR DPTIONAL	•	•
HARD FLOOR TOOL - STANDARD OR DPTIONAL	•	٠
DUAL MODE CLEANING		•
EAVY DUTY CONSTRUCTION		٠
"GREEN" WATER AND CHEMICALS CONSUMPTION		٠
ERGONOMIC		•



### AX 14

#### Clean carpets quickly and effectively with the injection-extraction system

- Cord storage on the machine
- Accessories for cleaning wall coverings, carpets, hard floors, rugs, armchairs and seats
- Injection pump protected by a removable filter in the solution tank
- Integrated ergonomic handle

Nilfisk AX 14 is a compact carpet cleaning machine for effective cleaning of textile coverings. AX 14 is practical solutions for cleaning professionals, hotels, institutions, restaurants, rental shops etc.



### AX 410

#### With on-board accessories for dual mode carpet cleaning

- Dual mode (renovation or maintenance cleaning) for greater productivity
- Quality design and first class engineering saves water and chemicals
- State of the art moisture recovery speeds up drying time
- On board accessories makes it easy to clean seats and wall coverings and hard to reach areas
- The handle is adjustable for easy storage and ergonomic operation
- Hard floor cleaning with hard floor kit

The AX410 offers on-board accessories and dual mode cleaning.







DESCRIPTION	AX 14	AX 410
ltem no.	12405102	20000112
Rated power (W)	1000	1600
Airflow (l/sec)	60	46
Vacuum at nozzle (kPa)	20	-
Sound pressure level (dB(A) BS 5415)	76	69
Working width (mm)	220	410
Suction width (mm)	220	457
Pump pressure (bar/psi)	5/73	4/60
Brush speed (RPM)	-	-
Solution/recovery tank (l)	14/14	30/23
Length x width x height (cm)	54X50X40	71x47x80
Weight (kg)	12,7	45

## OVERVIEW OF ACCESSORIES: CARPET EXTRACTORS



HARD FLOOR SQUEEGEE KIT For AX 410 on hard floors



**CARPET ACCESSORY KIT** For AX 14. For use in corners, under furniture, on soft floors

Financial planning is essential to all businesses. At Nilfisk-Advance, we recognise the need to offer flexible financing options that make the latest and best cleaning products available while maintaining budgetary control. Finding solutions to effective financing is as much a part of our business as the cleaning solutions themselves. So let's talk.

#### UP TO DATE WITH THE RIGHT FINANCING

We offer sensible financial packages that enable you to upgrade your products to meet changes in the market and application environments, allowing you to be up-to-date at all times. Below you'll find an overview of our financial packages and their key advantages. They are adapted to local laws and conditions, so they may vary from country to country. Please contact your local Nilfisk-Advance representative for detailed information on the financial offerings available.

FINANCIAL SOLUTION	DEFINITION	KEY ADVANTAGES
Leasing	The machines are sold through a leasing company which in return will lease the machines to you for a fixed number of years.	<ul> <li>No tie up of capital</li> <li>Fixed monthly instalment</li> <li>Leasing expenses are tax deductible</li> <li>Improved balance sheet performance</li> </ul>
Short-term rental	For the occasional need you can rent a Nilfisk machine for a shorter term period (limited range of machines available).	<ul> <li>Coverage of ad hoc needs</li> <li>Short term commitment</li> <li>Flexible renting periods</li> <li>Covers seasonal changes in demand</li> </ul>
Long-term rental	<ul><li>The machines are sold through a leasing company which in return will lease the machines to you.</li><li>The monthly instalment includes a full service contract.</li><li>Flexibility regarding upgrade / exchange or return of machines can be built into the contract.</li></ul>	<ul> <li>100% cost transparency and increased flexibility</li> <li>No tie up of capital</li> <li>Full service contract</li> <li>Fixed monthly instalment</li> <li>Leasing expenses are tax deductible</li> <li>Improved balance sheet performance</li> <li>Machines according to need</li> <li>Easy calculation of cleaning cost</li> <li>Replacement machines</li> </ul>
Individual solutions	Let us tailor-make a solution meeting your specific requirements based on a mix of the various purchase and service options.	<ul> <li>Customer specific solutions</li> <li>Solution to logistical problems</li> <li>Dedicated service resources</li> <li>Special service requirements</li> <li>Mix of purchase and finance options</li> </ul>





## PROFESSIONAL SERVICE MAKES A DIFFERENCE



Making the most of your cleaning has two important requirements. The ability to deploy high quality cleaning machines is a critical first step but having easy and quick access to professional service is another key factor in running your operations smoothly, predictably, and with maximum uptime. That is why we are highly committed to delivering our Service Solutions to you.

Nilfisk Service Solutions not only provide fast and reliable back-up in the event of a breakdown. They also provide the reassurance of scheduled maintenance visits from our trained technicians. You can be rest assured that your machines will run at their optimum throughout their lifetime – and keep your business performing at its best. We understand that productivity is what matters to you.

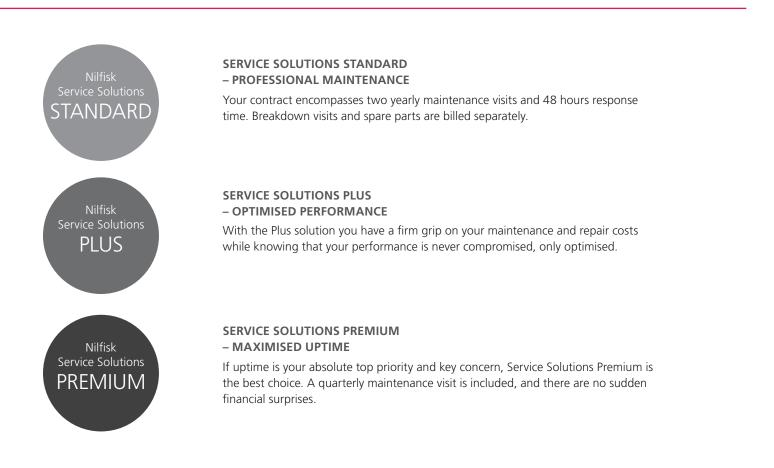
#### Nilfisk Service Solutions at a glance

We realise that one size does not fit all. When signing a service contract with Nilfisk-Advance you have the opportunity to select between a range of different service solutions developed to match your specific needs. We are ready to assist you in choosing the professional service contract that best suits your operations.

#### Balancing your needs and demands

We suggest that you carefully consider how important the following factors are to you before settling on a specific service programme:

- Maximised uptime
- Fast response time
- Knowing your service costs at all times
- Regular maintenance visits



#### Nilfisk Service Solutions are packed with benefits

Based on our customers' feedback we present three different Nilfisk Service Solutions to you. Each solution consists of a carefully selected set of features, fit to match specific needs - and made for you and your business to benefit from.

You can choose between different billing models. Please ask our sales or service team for more detail, and do not hesitate to contact us if you have any special requirements.

CONTRACT COMPONENTS	STANDARD	PLUS	PREMIUM
Labour & travel costs	Yes	Yes	Yes
Extended warranty	Yes	Yes	Yes
Service report at all visits	Yes	Yes	Yes
Yearly maintenance visits	2	2	4
Response time	48h	48h	24h
Spare parts	Х	Yes	Yes
Breakdown coverage	Х	Yes	Yes
Consumables	Х	Х	Yes
Misuse and abuse insurance	Х	Х	Yes
Loan machine	Х	Х	Yes
Weekend coverage	Х	Х	Yes

The conditions and specifics of each element included in Nilfisk Service Solutions may be subject to local change.

# NILFISK-ADVANCE IN BRIEF



#### WE ARE ALWAYS NEAR BY

With global company headquarters in Denmark, Nilfisk-Advance has production facilities in North America, South America, Europe, and China. You will find our extensive network of sales entities in 45 countries and our network is furthermore represented in more than 100 countries around the world.

#### NILFISK-ADVANCE IN BRIEF

Nilfisk-Advance is one of the world's leading manufacturers and suppliers of professional cleaning equipment. We have developed professional cleaning equipment for over 100 years and we currently have over 5,250 employees worldwide, with global sales of approx. EUR 881 M in 2013.

Read more about our company on www.nilfisk-advance.com

D Nilfisk-Advance is a good business partner for us. Nilfisk delivers the products and services which help me to develop and maintain customer satisfaction. The product range is very relevant for our business needs and the products are user friendly. Service responds quickly to our requests and offers the most efficient solution.

EUREST SERVICES Facility services provider for leading national business and industry organisations.





MR. CEM ALAKUŞTEKİN Sales Director Eurest Services, Istanbul, Turkey





www.nilfisk.co.uk www.nilfisk.ie 01768 868995 (UK) 01 2943838 (IE)